

# **Product datasheet for MG201146**

## Hspb3 (NM\_019960) Mouse Tagged ORF Clone

## **Product data:**

**Product Type:** Expression Plasmids

Product Name: Hspb3 (NM\_019960) Mouse Tagged ORF Clone

Tag: TurboGFP
Symbol: Hspb3

**Synonyms:** 2310035K17Rik; Al844863; Hsbp3; spb3

Mammalian Cell Neomycin

Selection:

**Vector:** pCMV6-AC-GFP (PS100010)

E. coli Selection: Ampicillin (100 ug/mL)

ORF Nucleotide >MG201146 representing NM\_019960

Sequence: Red=Cloning site Blue=ORF Green=Tags(s)

TTTTGTAATACGACTCACTATAGGGCGGCCGGGAATTCGTCGACTGGATCCGGTACCGAGGAGATCTGCC

GCCGCGATCGCC

ACGCGTACGCGGCCGCTCGAG - GFP Tag - GTTTAA

GGAATCTTGGTGGTGGAAGTCAAAGATTCACTAGGGACCAAG

**Protein Sequence:** >MG201146 representing NM\_019960

Red=Cloning site Green=Tags(s)

MAKIILRHLIETPVRYQEEFEARGLEDCRLDHTLYALPGPTIEDLSKARGAGTPQALAEDSASTEKPPGE GKSRFQILLDVVQFLPEDIIIQTFEGWLLIKAQHGTRMDEHGFISRSFTRQYKLPDGVETKDLSAILCHD

GILVVEVKDSLGTK

TRTRPLE - GFP Tag - V

**Restriction Sites:** Sgfl-Mlul



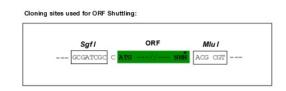
**OriGene Technologies, Inc.** 9620 Medical Center Drive, Ste 200

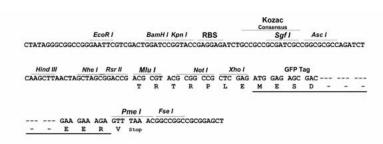
CN: techsupport@origene.cn

Rockville, MD 20850, US Phone: +1-888-267-4436 https://www.origene.com techsupport@origene.com EU: info-de@origene.com

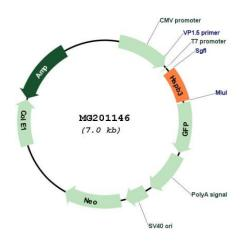


### **Cloning Scheme:**





### Plasmid Map:



**ACCN:** NM\_019960

ORF Size: 462 bp

**OTI Disclaimer:** The molecular sequence of this clone aligns with the gene accession number as a point of

reference only. However, individual transcript sequences of the same gene can differ through naturally occurring variations (e.g. polymorphisms), each with its own valid existence. This clone is substantially in agreement with the reference, but a complete review of all prevailing

variants is recommended prior to use. More info

**OTI Annotation:** This clone was engineered to express the complete ORF with an expression tag. Expression

varies depending on the nature of the gene.



**Components:** The ORF clone is ion-exchange column purified and shipped in a 2D barcoded Matrix tube

containing 10ug of transfection-ready, dried plasmid DNA (reconstitute with 100 ul of water).

**Reconstitution Method:** 1. Centrifuge at 5,000xg for 5min.

2. Carefully open the tube and add 100ul of sterile water to dissolve the DNA.

3. Close the tube and incubate for 10 minutes at room temperature.

4. Briefly vortex the tube and then do a quick spin (less than 5000xg) to concentrate the liquid

at the bottom.

5. Store the suspended plasmid at -20°C. The DNA is stable for at least one year from date of

shipping when stored at -20°C.

**RefSeq:** <u>NM 019960.2</u>, <u>NP 064344.1</u>

RefSeq Size: 781 bp
RefSeq ORF: 465 bp
Locus ID: 56534
UniProt ID: Q9QZ57
Cytogenetics: 13 D2.2

**Gene Summary:** Inhibitor of actin polymerization.[UniProtKB/Swiss-Prot Function]