

Product datasheet for MG201069

Pla2g2c (NM 008868) Mouse Tagged ORF Clone

Product data:

Product Type: Expression Plasmids

Product Name: Pla2g2c (NM_008868) Mouse Tagged ORF Clone

Tag:TurboGFPSymbol:Pla2g2c

Mammalian Cell Neomycin

Selection:

Vector: pCMV6-AC-GFP (PS100010)

E. coli Selection: Ampicillin (100 ug/mL)

ORF Nucleotide >MG201069 representing NM_008868

Sequence: Red=Cloning site Blue=ORF Green=Tags(s)

TTTTGTAATACGACTCACTATAGGGCGGCCGGGAATTCGTCGACTGGATCCGGTACCGAGGAGATCTGCC

GCCGCGATCGCC

CCTCAGTGTGGCAGGGACAAACTCCAGTGC

ACGCGTACGCGGCCGCTCGAG - GFP Tag - GTTTAA

Protein Sequence: >MG201069 representing NM_008868

Red=Cloning site Green=Tags(s)

MKGIAVFLVFIFYWTTSTLSSFWQFQRMVKHVTGRSAFFSYYGYGCYCGLGGKGLPVDATDRCCWAHDCC YHKLKEYGCQPILNAYQFTIVNGTVTCGCTVASSCLCGQKACECDKQSVYCFKENLATYEKAFKQLFPTR

PQCGRDKLQC

TRTRPLE - GFP Tag - V

Restriction Sites: Sgfl-Mlul



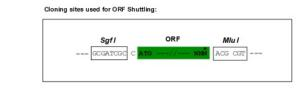
OriGene Technologies, Inc. 9620 Medical Center Drive, Ste 200

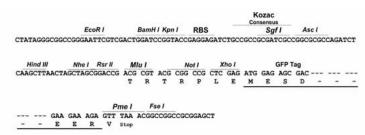
CN: techsupport@origene.cn

Rockville, MD 20850, US Phone: +1-888-267-4436 https://www.origene.com techsupport@origene.com EU: info-de@origene.com

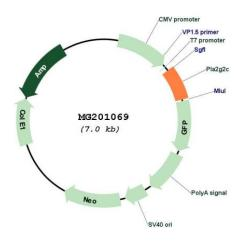


Cloning Scheme:





Plasmid Map:



ACCN: NM_008868

ORF Size: 450 bp

OTI Disclaimer: The molecular sequence of this clone aligns with the gene accession number as a point of

reference only. However, individual transcript sequences of the same gene can differ through naturally occurring variations (e.g. polymorphisms), each with its own valid existence. This clone is substantially in agreement with the reference, but a complete review of all prevailing

variants is recommended prior to use. More info

Pla2g2c (NM_008868) Mouse Tagged ORF Clone - MG201069

OTI Annotation: This clone was engineered to express the complete ORF with an expression tag. Expression

varies depending on the nature of the gene.

Components: The ORF clone is ion-exchange column purified and shipped in a 2D barcoded Matrix tube

containing 10ug of transfection-ready, dried plasmid DNA (reconstitute with 100 ul of water).

Reconstitution Method: 1. Centrifuge at 5,000xg for 5min.

2. Carefully open the tube and add 100ul of sterile water to dissolve the DNA.

3. Close the tube and incubate for 10 minutes at room temperature.

4. Briefly vortex the tube and then do a quick spin (less than 5000xg) to concentrate the liquid

at the bottom.

5. Store the suspended plasmid at -20°C. The DNA is stable for at least one year from date of

shipping when stored at -20°C.

RefSeq: <u>NM 008868.1</u>, <u>NP 032894.1</u>

 RefSeq Size:
 1445 bp

 RefSeq ORF:
 453 bp

 Locus ID:
 18781

 UniProt ID:
 P48076

 Cytogenetics:
 4 70.54 cM

Gene Summary: PA2 catalyzes the calcium-dependent hydrolysis of the 2-acyl groups in 3-sn-

phosphoglycerides. Testis PA2 may be important in the production of prostaglandins, by the

release of arachidonic acid, which in turn are necessary for the contractions of the

seminiferous tubules and the testicular capsule; they also seem to decrease sperm transit

time through the male reproductive tract.[UniProtKB/Swiss-Prot Function]