

Product datasheet for MG201063

Fhit (NM_010210) Mouse Tagged ORF Clone

Product data:

Product Type: Expression Plasmids

Product Name: Fhit (NM_010210) Mouse Tagged ORF Clone

Tag: TurboGFP

Symbol: Fhit

Synonyms: AW045638; Fra1; Fra14A2

Mammalian Cell Neomycin

Selection:

Vector: pCMV6-AC-GFP (PS100010)

E. coli Selection: Ampicillin (100 ug/mL)

ORF Nucleotide >MG201063 representing NM_010210

Sequence: Red=Cloning site Blue=ORF Green=Tags(s)

TTTTGTAATACGACTCACTATAGGGCGGCCGGGAATTCGTCGACTGGATCCGGTACCGAGGAGATCTGCC

GCCGCGATCGCC

ATGTCATTTAGATTTGGCCAACATCTCATCAAGCCCTCTGTGGTTTTTCTCAAAACTGAACTGTCCTTCGCCCTGGTGAATAGGAAACCCGTTGTACCTGGCCATGTCCTCGTTGTGCCCGCTGAGGCCAGTAGAGCGCTTCCGTGACCTACATCCTGATGAAGTGGCCGATTTGTTTCAAGTGACCCAGAGAGTTGGGACAGTGGTGGAGAAGCATTTCCAGGGGACCTCCATCACCTTCTCCATGCAAGATGGTCCTGAAGCTGGGCAGACTGTGAAGCATGTACATGTCCACGTTCTTCCCAGGAAGGCAGGGACTTCCCCCGGAATGACAACATCTATGATGAGCTCCAGAAACATGACAGAGAAGAAGAAGAAGAAGAAGACTCGCCAGCCTTTTTGGAGATCTGAGGAGGAGAGATGGCTGCAGAG

GCGGAGGCTCTGCGGGTCTACTTTCAGGCC

ACGCGTACGCGGCCGCTCGAG - GFP Tag - GTTTAA

Protein Sequence: >MG201063 representing NM_010210

Red=Cloning site Green=Tags(s)

MSFRFGQHLIKPSVVFLKTELSFALVNRKPVVPGHVLVCPLRPVERFRDLHPDEVADLFQVTQRVGTVVE KHFQGTSITFSMQDGPEAGQTVKHVHVHVLPRKAGDFPRNDNIYDELQKHDREEEDSPAFWRSEEEMAAE

AEALRVYFQA

TRTRPLE - GFP Tag - V

Restriction Sites: Sgfl-Mlul



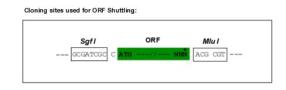
OriGene Technologies, Inc. 9620 Medical Center Drive, Ste 200

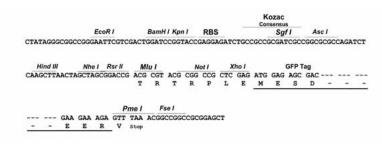
CN: techsupport@origene.cn

Rockville, MD 20850, US Phone: +1-888-267-4436 https://www.origene.com techsupport@origene.com EU: info-de@origene.com

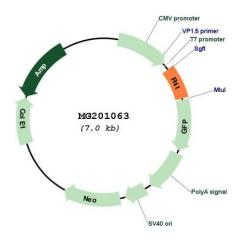


Cloning Scheme:





Plasmid Map:



ACCN: NM_010210

ORF Size: 450 bp

OTI Disclaimer: The molecular sequence of this clone aligns with the gene accession number as a point of

reference only. However, individual transcript sequences of the same gene can differ through naturally occurring variations (e.g. polymorphisms), each with its own valid existence. This clone is substantially in agreement with the reference, but a complete review of all prevailing

variants is recommended prior to use. More info

OTI Annotation: This clone was engineered to express the complete ORF with an expression tag. Expression

varies depending on the nature of the gene.



Components: The ORF clone is ion-exchange column purified and shipped in a 2D barcoded Matrix tube

containing 10ug of transfection-ready, dried plasmid DNA (reconstitute with 100 ul of water).

Reconstitution Method: 1. Centrifuge at 5,000xg for 5min.

2. Carefully open the tube and add 100ul of sterile water to dissolve the DNA.

3. Close the tube and incubate for 10 minutes at room temperature.

4. Briefly vortex the tube and then do a quick spin (less than 5000xg) to concentrate the liquid

at the bottom.

5. Store the suspended plasmid at -20°C. The DNA is stable for at least one year from date of

shipping when stored at -20°C.

RefSeq: <u>NM 010210.2</u>, <u>NP 034340.1</u>

 RefSeq Size:
 998 bp

 RefSeq ORF:
 453 bp

 Locus ID:
 14198

 UniProt ID:
 089106

 Cytogenetics:
 14 5.61 cM

Gene Summary: This gene encodes a member of the HIT family of proteins that are characterized by the

presence of a histidine triad sequence. The encoded protein is a diadenosine triphosphate hydrolase enzyme that cleaves the P(1)-P(3)-bis(5'-adenosyl) triphosphate (Ap3A) to yield AMP and ADP. This locus is very fragile and has been found to be altered in different types of cancers. Mice lacking the encoded protein display increased susceptibility to spontaneous and induced tumors. Ectopic expression of the encoded protein in such knockout mice inhibits tumor development. Alternative splicing results in multiple transcript variants

encoding different isoforms. [provided by RefSeq, Apr 2015]