

Product datasheet for MG201022

Edf1 (NM_021519) Mouse Tagged ORF Clone

Product data:

Product Type: Expression Plasmids

Product Name: Edf1 (NM_021519) Mouse Tagged ORF Clone

Tag: TurboGFP

Symbol: Edf1

Synonyms: 0610008L11Rik; AA409425

Mammalian Cell Neo

Selection:

Neomycin

Vector: pCMV6-AC-GFP (PS100010)

E. coli Selection: Ampicillin (100 ug/mL)

ORF Nucleotide >MG201022 representing NM_021519

Sequence: Red=Cloning site Blue=ORF Green=Tags(s)

TTTTGTAATACGACTCACTATAGGGCGGCCGGGAATTCGTCGACTGGATCCGGTACCGAGGAGATCTGCC

GCCGCGATCGCC

ATGGCCGAGAGTGACTGGGACACCGTGACGGTGCTGCGCAAGAAGGGCCCCACGGCCGCACAGGCCAAGT
CTAAGCAGGCCATCTTAGCGGCTCAGCGACGAGGAGAAGATGTGGAGACATCCAAGAAATGGGCTGCTGG
CCAGAACAAGCAGCATTCCATTACTAAAAACACAGCCAAGCTCGACCGGGAGACCGAGGAGCTGCATCAC
GACAGGGTGACCCTGGAGGTGGGCAAAGTGATCCAGCGGGGCCGGCAGAGCAAAGGCCTGACCCAGAAGG
ACCTGGCCACGAAAATCAATGAGAAGCCGCAAGTCATCGCAGACTATGAAAGTGGACGGGCCATTCCGAA
TAACCAGGTTTTGGGCAAAATTGAGAGAGCCATCGGCCTCAAGCTCCGGGGGAAGGACATCGGCAAGCCT

ATCGAGAAGGGGCCGAAA

ACGCGTACGCGGCCGCTCGAG - GFP Tag - GTTTAA

Protein Sequence: >MG201022 representing NM_021519

Red=Cloning site Green=Tags(s)

MAESDWDTVTVLRKKGPTAAQAKSKQAILAAQRRGEDVETSKKWAAGQNKQHSITKNTAKLDRETEELHH DRVTLEVGKVIQRGRQSKGLTQKDLATKINEKPQVIADYESGRAIPNNQVLGKIERAIGLKLRGKDIGKP

IEKGPKAK

TRTRPLE - GFP Tag - V

Restriction Sites: Sgfl-Mlul



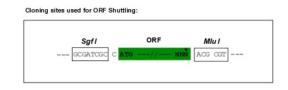
OriGene Technologies, Inc. 9620 Medical Center Drive, Ste 200

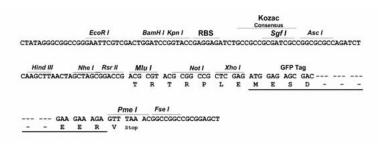
CN: techsupport@origene.cn

Rockville, MD 20850, US Phone: +1-888-267-4436 https://www.origene.com techsupport@origene.com EU: info-de@origene.com

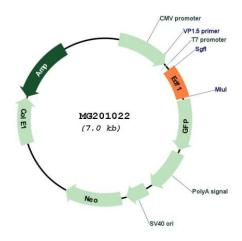


Cloning Scheme:





Plasmid Map:



ACCN: NM 021519

ORF Size: 444 bp

OTI Disclaimer: The molecular sequence of this clone aligns with the gene accession number as a point of

reference only. However, individual transcript sequences of the same gene can differ through naturally occurring variations (e.g. polymorphisms), each with its own valid existence. This clone is substantially in agreement with the reference, but a complete review of all prevailing

variants is recommended prior to use. More info

OTI Annotation: This clone was engineered to express the complete ORF with an expression tag. Expression

varies depending on the nature of the gene.



Components: The ORF clone is ion-exchange column purified and shipped in a 2D barcoded Matrix tube

containing 10ug of transfection-ready, dried plasmid DNA (reconstitute with 100 ul of water).

Reconstitution Method: 1. Centrifuge at 5,000xg for 5min.

2. Carefully open the tube and add 100ul of sterile water to dissolve the DNA.

3. Close the tube and incubate for 10 minutes at room temperature.

4. Briefly vortex the tube and then do a quick spin (less than 5000xg) to concentrate the liquid

at the bottom.

5. Store the suspended plasmid at -20°C. The DNA is stable for at least one year from date of

shipping when stored at -20°C.

RefSeq: <u>NM 021519.2</u>

RefSeq Size: 678 bp
RefSeq ORF: 447 bp
Locus ID: 59022
UniProt ID: Q9|MG1
Cytogenetics: 2 A3

Gene Summary: Transcriptional coactivator stimulating NR5A1 and ligand-dependent NR1H3/LXRA and PPARG

transcriptional activities. Enhances the DNA-binding activity of ATF1, ATF2, CREB1 and NR5A1. Regulates nitric oxid synthase activity probably by sequestering calmodulin in the cytoplasm.

Might function in endothelial cells differentiation, hormone-induced cardiomyocytes hypertrophy and lipid metabolism (By similarity).[UniProtKB/Swiss-Prot Function]