

## Product datasheet for MG200941

## Ap4s1 (NM 021710) Mouse Tagged ORF Clone

**Product data:** 

**Product Type: Expression Plasmids** 

**Product Name:** Ap4s1 (NM\_021710) Mouse Tagged ORF Clone

Tag: TurboGFP

Symbol: Ap4s1

Synonyms: AI314282 **Mammalian Cell** 

Selection:

Neomycin

Vector: pCMV6-AC-GFP (PS100010)

E. coli Selection: Ampicillin (100 ug/mL)

**ORF Nucleotide** >MG200941 representing NM\_021710

Red=Cloning site Blue=ORF Green=Tags(s) Sequence:

TTTTGTAATACGACTCACTATAGGGCGGCCGGGAATTCGTCGACTGGATCCGGTACCGAGGAGATCTGCC

GCCGCGATCGCC

ATGATCAAGTTTTTCCTTATGGTGAACAAGCAAGGGCAGACCCGACTGTCTAAGTACTACGAGCATGTGG ACATTAATAAACGTGCGCTTCTGGAGACTGAGGTCAGCAAGAGTTGCCTGTCTCGGTCCAGCGAACAATG CTCATTCATTGAATACAAGGATTTTAAACTGATCTACCGGCAATATGCAGCTCTCTTTGTTGTGGTTGGA GTTAATGACACTGAGAATGAGATGGCTATCTATGAATTTATACACAATTTTGTGGAAGTTTTAGATGGGT ACTTCAGCCGAGTGAGTGAATTAGATATAATGTTTAATTTGGATAAAGTTCACATCATTTTGGATGAGAT GGTGTTAAATGGCTGCATTGTGGAAACTAACAGAGCCAGAATTCTTGCCCCTCTGCTGATTCTTGACAAG

**CTGTCGGAAAGC** 

ACGCGTACGCGGCCGCTCGAG - GFP Tag - GTTTAA

>MG200941 representing NM\_021710 **Protein Sequence:** 

Red=Cloning site Green=Tags(s)

MIKFFLMVNKQGQTRLSKYYEHVDINKRALLETEVSKSCLSRSSEQCSFIEYKDFKLIYRQYAALFVVVG VNDTENEMAIYEFIHNFVEVLDGYFSRVSELDIMFNLDKVHIILDEMVLNGCIVETNRARILAPLLILDK

LSES

TRTRPLE - GFP Tag - V

**Restriction Sites:** Sgfl-Mlul



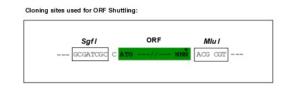
OriGene Technologies, Inc. 9620 Medical Center Drive, Ste 200

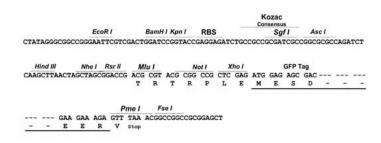
CN: techsupport@origene.cn

Rockville, MD 20850, US Phone: +1-888-267-4436 https://www.origene.com techsupport@origene.com EU: info-de@origene.com

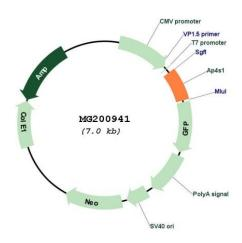


## **Cloning Scheme:**





## Plasmid Map:



**ACCN:** NM 021710

ORF Size: 432 bp

**OTI Disclaimer:** The molecular sequence of this clone aligns with the gene accession number as a point of

reference only. However, individual transcript sequences of the same gene can differ through naturally occurring variations (e.g. polymorphisms), each with its own valid existence. This clone is substantially in agreement with the reference, but a complete review of all prevailing

variants is recommended prior to use. More info

**OTI Annotation:** This clone was engineered to express the complete ORF with an expression tag. Expression

varies depending on the nature of the gene.



Components:

The ORF clone is ion-exchange column purified and shipped in a 2D barcoded Matrix tube containing 10ug of transfection-ready, dried plasmid DNA (reconstitute with 100 ul of water).

**Reconstitution Method:** 

- 1. Centrifuge at 5,000xg for 5min.
- 2. Carefully open the tube and add 100ul of sterile water to dissolve the DNA.
- 3. Close the tube and incubate for 10 minutes at room temperature.
- 4. Briefly vortex the tube and then do a quick spin (less than 5000xg) to concentrate the liquid at the bottom.

5. Store the suspended plasmid at -20°C. The DNA is stable for at least one year from date of shipping when stored at -20°C.

**RefSeq:** <u>NM 021710.4</u>

RefSeq Size: 1034 bp
RefSeq ORF: 435 bp
Locus ID: 11782
UniProt ID: Q9WVL1
Cytogenetics: 12 B3

**Gene Summary:** This gene encodes the sigma subunit of the adaptor-related protein complex 4 which

mediates intracellular membrane trafficking along the endocytic and secretory transport pathways. This complex contains four subunits, beta, epsilon, mu, and sigma, and belongs to a family of five adapter protein complexes, including three clathrin-associated complexes and two non clathrin-associated complexes, that localize to different intracellular compartments and mediate membrane vesicle trafficking using distinct pathways. In humans, loss-of-function mutations in this gene have been linked to specific adapter complex 4 deficiency disorders including hereditary spastic paraplegia. Alternate splicing results in multiple

transcript variants. [provided by RefSeq, Jul 2016]