

Product datasheet for MG200799

Cyb5a (NM_025797) Mouse Tagged ORF Clone

Product data:

Product Type: Expression Plasmids

Product Name: Cyb5a (NM_025797) Mouse Tagged ORF Clone

Tag: TurboGFP

Symbol: Cyb5a

Synonyms: 0610009N12Rik; Cyb5

Mammalian Cell Neomycin

Selection:

Vector: pCMV6-AC-GFP (PS100010)

E. coli Selection: Ampicillin (100 ug/mL)

ORF Nucleotide >MG200799 representing NM_025797

Sequence: Red=Cloning site Blue=ORF Green=Tags(s)

TTTTGTAATACGACTCACTATAGGGCGGCCGGGAATTCGTCGACTGGATCCGGTACCGAGGAGATCTGCC

GCCGCGATCGCC

CATCTCAGCCCTGGCTGTAGCTCTGATGTATCGCCTCTACATGGCAGAAGAT

ACGCGTACGCGGCCGCTCGAG - GFP Tag - GTTTAA

Protein Sequence: >MG200799 representing NM_025797

Red=Cloning site Green=Tags(s)

MAGQSDKDVKYYTLEEIQKHKDSKSTWVILHHKVYDLTKFLEEHPGGEEVLREQAGGDATENFEDVGHST

DARELSKTYIIGELHPDDRSKIAKPSDTLITTVESNSSWWTNWVIPAISALAVALMYRLYMAED

TRTRPLE - GFP Tag - V

Restriction Sites: Sgfl-Mlul



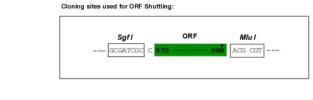
OriGene Technologies, Inc. 9620 Medical Center Drive, Ste 200

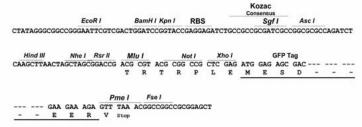
CN: techsupport@origene.cn

Rockville, MD 20850, US Phone: +1-888-267-4436 https://www.origene.com techsupport@origene.com EU: info-de@origene.com

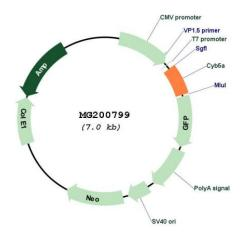


Cloning Scheme:





Plasmid Map:



ACCN: NM_025797

ORF Size: 402 bp

OTI Disclaimer: The molecular sequence of this clone aligns with the gene accession number as a point of

reference only. However, individual transcript sequences of the same gene can differ through naturally occurring variations (e.g. polymorphisms), each with its own valid existence. This clone is substantially in agreement with the reference, but a complete review of all prevailing

variants is recommended prior to use. More info

Cyb5a (NM_025797) Mouse Tagged ORF Clone - MG200799

OTI Annotation: This clone was engineered to express the complete ORF with an expression tag. Expression

varies depending on the nature of the gene.

Components: The ORF clone is ion-exchange column purified and shipped in a 2D barcoded Matrix tube

containing 10ug of transfection-ready, dried plasmid DNA (reconstitute with 100 ul of water).

Reconstitution Method: 1. Centrifuge at 5,000xg for 5min.

2. Carefully open the tube and add 100ul of sterile water to dissolve the DNA.

3. Close the tube and incubate for 10 minutes at room temperature.

4. Briefly vortex the tube and then do a quick spin (less than 5000xg) to concentrate the liquid

at the bottom.

5. Store the suspended plasmid at -20°C. The DNA is stable for at least one year from date of

shipping when stored at -20°C.

RefSeq: <u>NM 025797.4</u>

 RefSeq Size:
 750 bp

 RefSeq ORF:
 405 bp

 Locus ID:
 109672

 UniProt ID:
 P56395

 Cytogenetics:
 18 57.53 cM

Gene Summary: Cytochrome b5 is a membrane-bound hemoprotein functioning as an electron carrier for

several membrane-bound oxygenases. It is also involved in several steps of the sterol biosynthesis pathway, particularly in the C-5 double bond introduction during the C-5

desaturation.[UniProtKB/Swiss-Prot Function]