

Product datasheet for MG200793

Cenpa (NM_007681) Mouse Tagged ORF Clone

Product data:

Product Type: Expression Plasmids

Product Name: Cenpa (NM_007681) Mouse Tagged ORF Clone

Tag: TurboGFP

Symbol: Cenpa

Synonyms: Cen; Cenp-A

Mammalian Cell Neomycin

Selection:

Vector: pCMV6-AC-GFP (PS100010)

E. coli Selection: Ampicillin (100 ug/mL)

ORF Nucleotide >MG200793 representing NM_007681

Sequence: Red=Cloning site Blue=ORF Green=Tags(s)

TTTTGTAATACGACTCACTATAGGGCGGCCGGGAATTCGTCGACTGGATCCGGTACCGAGGAGATCTGCC

GCCGCGATCGCC

ATGGGCCCGCGTCGCAAACCGCAGACCCCAAGGAGAGCCCTCCAGCCCGGCGCCCTGGACCCTCGCGAC AGAGCTCCAGTGTAGGCTCTCAGACACTGCGCAGAAGACAGAAATTCATGTGGCTTAAGGAAATCAAGAC CCTGCAGAAGAGCACAGACCTCTTGTTCAGGAAGAAGCCTTTCAGCATGGTTGTTAGAGAAATATGTGAG AAGTTCAGCCGTGGTGTGGATTTTTGGTGGCAAGCCCAGGCCTTGTTGGCCCTTCAGGAGGCAGCAGAAG CTTTCCTCATCCACCTCTTTGAGGACGCCTACCTCCTCCTTACATGCTGGTCGGGTCACGCTTTTCCC CAAAGACATTCAGTTGACCAGGAGAAATCCGAGGCTTCGAGGGCGGACTCCCC

ACGCGTACGCGGCCGCTCGAG - GFP Tag - GTTTAA

Protein Sequence: >MG200793 representing NM_007681
Red=Cloning site Green=Tags(s)

MGPRRKPQTPRRRPSSPAPGPSRQSSSVGSQTLRRRQKFMWLKEIKTLQKSTDLLFRKKPFSMVVREICE KFSRGVDFWWQAQALLALQEAAEAFLIHLFEDAYLLSLHAGRVTLFPKDIQLTRRIRGFEGGLP

TRTRPLE - GFP Tag - V

Restriction Sites: Sgfl-Mlul



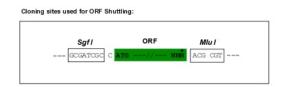
OriGene Technologies, Inc. 9620 Medical Center Drive, Ste 200

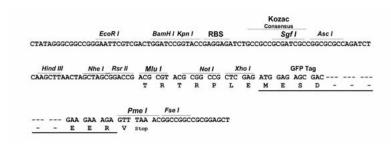
CN: techsupport@origene.cn

Rockville, MD 20850, US Phone: +1-888-267-4436 https://www.origene.com techsupport@origene.com EU: info-de@origene.com



Cloning Scheme:





ACCN: NM_007681

ORF Size: 402 bp

OTI Disclaimer: The molecular sequence of this clone aligns with the gene accession number as a point of

reference only. However, individual transcript sequences of the same gene can differ through naturally occurring variations (e.g. polymorphisms), each with its own valid existence. This clone is substantially in agreement with the reference, but a complete review of all prevailing

variants is recommended prior to use. More info

OTI Annotation: This clone was engineered to express the complete ORF with an expression tag. Expression

varies depending on the nature of the gene.

Components: The ORF clone is ion-exchange column purified and shipped in a 2D barcoded Matrix tube

containing 10ug of transfection-ready, dried plasmid DNA (reconstitute with 100 ul of water).

Reconstitution Method: 1. Centrifuge at 5,000xg for 5min.

2. Carefully open the tube and add 100ul of sterile water to dissolve the DNA.

3. Close the tube and incubate for 10 minutes at room temperature.

4. Briefly vortex the tube and then do a quick spin (less than 5000xg) to concentrate the liquid

at the bottom.

5. Store the suspended plasmid at -20°C. The DNA is stable for at least one year from date of

shipping when stored at -20°C.

RefSeq: <u>NM 007681.3</u>

RefSeq Size: 1337 bp RefSeq ORF: 405 bp



 Locus ID:
 12615

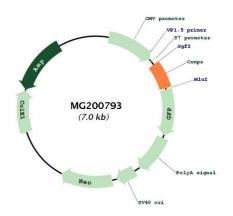
 UniProt ID:
 035216

 Cytogenetics:
 5 16.76 cM

Gene Summary: Centromeres are the differentiated chromosomal domains that specify the mitotic behavior

of chromosomes. This gene encodes a centromere protein which contains a histone H3 related histone fold domain that is required for targeting to the centromere. Centromere protein A is proposed to be a component of a modified nucleosome or nucleosome-like structure in which it replaces 1 or both copies of conventional histone H3 in the (H3-H4)2 tetrameric core of the nucleosome particle. The protein is a replication-independent histone that is a member of the histone H3 family. Alternative splicing results in multiple transcript variants encoding distinct isoforms. [provided by RefSeq, Nov 2015]

Product images:



Circular map for MG200793