

## **Product datasheet for MG200672**

## Ptgds (BC038083) Mouse Tagged ORF Clone

**Product data:** 

**Product Type:** Expression Plasmids

Product Name: Ptgds (BC038083) Mouse Tagged ORF Clone

Tag: TurboGFP

Symbol: Ptgds

**Synonyms:** PGD2, L-PGDS, 21kDa

Mammalian Cell Neomycin

Selection:

**Vector:** pCMV6-AC-GFP (PS100010)

E. coli Selection: Ampicillin (100 ug/mL)

ORF Nucleotide >MG200672 representing BC038083

Sequence: Red=Cloning site Blue=ORF Green=Tags(s)

TTTTGTAATACGACTCACTATAGGGCCGGCCGGGAATTCGTCGACTGGATCCGGTACCGAGGAGATCTGCC

GCCGCGATCGCC

ATGTGCAAGACAGTGGTAGCCCCCTCCACAGAAGGCGGCCTCAATCTCACCTCTACCTTCCTCAGGAAAA ACCAGTGTGAGACCAAGATCATGGTACTGCAGCCTGCGGGGGGCTCCTGGACACTACACCTACAGCAGCCC CCACTCGGGCAGCATCCACTCCGTGTCAGTGGTGGAGGCCAACTATGACGAGTACGCTCTGCTATTCAGC AGAGGCACCAAGGGCCCAGGCCCAGGACTTCCGCATGGCCACCCTCTACAGCAGAACCCAGACTCTGAAGG ACGAGCTGAAGGAAATTCACCACCTTTAGCAAGGCCCAGGGCCTCACAGAGGAGGACATTGTTTTCCT

GCCCCAACCGGATAAGTGCATTCAAGAG

ACGCGTACGCGGCCGCTCGAG - GFP Tag - GTTTAA

**Protein Sequence:** >MG200672 representing BC038083

Red=Cloning site Green=Tags(s)

MCKTVVAPSTEGGLNLTSTFLRKNQCETKIMVLQPAGAPGHYTYSSPHSGSIHSVSVVEANYDEYALLFS

RGTKGPGQDFRMATLYSRTQTLKDELKEKFTTFSKAQGLTEEDIVFLPQPDKCIQE

TRTRPLE - GFP Tag - V

**Restriction Sites:** Sgfl-Mlul



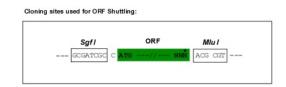
**OriGene Technologies, Inc.** 9620 Medical Center Drive, Ste 200

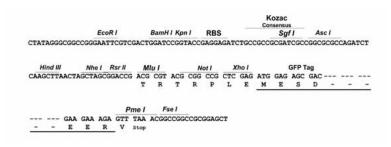
CN: techsupport@origene.cn

Rockville, MD 20850, US Phone: +1-888-267-4436 https://www.origene.com techsupport@origene.com EU: info-de@origene.com



## **Cloning Scheme:**





**ACCN:** BC038083 **ORF Size:** 378 bp

**OTI Disclaimer:** The molecular sequence of this clone aligns with the gene accession number as a point of

reference only. However, individual transcript sequences of the same gene can differ through naturally occurring variations (e.g. polymorphisms), each with its own valid existence. This clone is substantially in agreement with the reference, but a complete review of all prevailing

variants is recommended prior to use. More info

**OTI Annotation:** This clone was engineered to express the complete ORF with an expression tag. Expression

varies depending on the nature of the gene.

**Components:** The ORF clone is ion-exchange column purified and shipped in a 2D barcoded Matrix tube

containing 10ug of transfection-ready, dried plasmid DNA (reconstitute with 100 ul of water).

**Reconstitution Method:** 1. Centrifuge at 5,000xg for 5min.

2. Carefully open the tube and add 100ul of sterile water to dissolve the DNA.

3. Close the tube and incubate for 10 minutes at room temperature.

4. Briefly vortex the tube and then do a quick spin (less than 5000xg) to concentrate the liquid

at the bottom.

5. Store the suspended plasmid at -20°C. The DNA is stable for at least one year from date of

shipping when stored at -20°C.

**RefSeq:** <u>BC038083</u>, <u>AAH38083</u>

RefSeq Size: 1354 bp RefSeq ORF: 380 bp



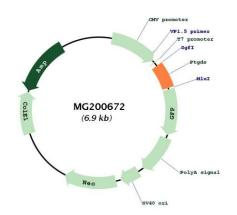
**Locus ID:** 19215

Cytogenetics: 2 17.28 cM

**Gene Summary:** Catalyzes the conversion of PGH2 to PGD2, a prostaglandin involved in smooth muscle

contraction/relaxation and a potent inhibitor of platelet aggregation. Involved in a variety of CNS functions, such as sedation, NREM sleep and PGE2-induced allodynia, and may have an anti-apoptotic role in oligodendrocytes. Binds small non-substrate lipophilic molecules, including biliverdin, bilirubin, retinal, retinoic acid and thyroid hormone, and may act as a scavenger for harmful hydrophobic molecules and as a secretory retinoid and thyroid hormone transporter. Possibly involved in development and maintenance of the blood-brain, blood-retina, blood-aqueous humor and blood-testis barrier. It is likely to play important roles in both maturation and maintenance of the central nervous system and male reproductive system.[UniProtKB/Swiss-Prot Function]

## **Product images:**



Circular map for MG200672