

Product datasheet for MG200622

Tex12 (BC061081) Mouse Tagged ORF Clone

Product data:

Product Type: Expression Plasmids

Product Name: Tex12 (BC061081) Mouse Tagged ORF Clone

Tag: TurboGFP

Symbol: Tex12

Synonyms: 5730518K06Rik

Mammalian Cell Neomycin

Selection:

Vector: pCMV6-AC-GFP (PS100010)

E. coli Selection: Ampicillin (100 ug/mL)

ORF Nucleotide >MG200622 representing BC061081

Sequence: Red=Cloning site Blue=ORF Green=Tags(s)

TTTTGTAATACGACTCACTATAGGGCGGCCGGGAATTCGTCGACTGGATCCGGTACCGAGGAGATCTGCC

GCCGCGATCGCC

TACCAACACCCTACACAAG

ACGCGTACGCGGCCGCTCGAG - GFP Tag - GTTTAA

Protein Sequence: >MG200622 representing BC061081

Red=Cloning site Green=Tags(s)

MMANHLVKPDSRNCKRARELEPQVSDSPQVSSLGKSESSLSEASGLFYKEEALEKDLSDMSKEINLMLST

YAKILSERAAVDASYIDEIDGLFKEANIIENFLVQKREFLKQRFTVITNTLHK

TRTRPLE - GFP Tag - V

Restriction Sites: Sgfl-Mlul



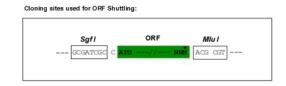
OriGene Technologies, Inc. 9620 Medical Center Drive, Ste 200

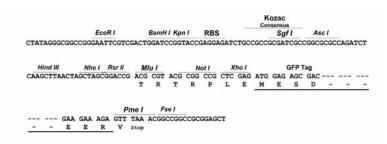
CN: techsupport@origene.cn

Rockville, MD 20850, US Phone: +1-888-267-4436 https://www.origene.com techsupport@origene.com EU: info-de@origene.com



Cloning Scheme:





ACCN: BC061081 **ORF Size:** 369 bp

OTI Disclaimer: The molecular sequence of this clone aligns with the gene accession number as a point of

reference only. However, individual transcript sequences of the same gene can differ through naturally occurring variations (e.g. polymorphisms), each with its own valid existence. This clone is substantially in agreement with the reference, but a complete review of all prevailing

variants is recommended prior to use. More info

OTI Annotation: This clone was engineered to express the complete ORF with an expression tag. Expression

varies depending on the nature of the gene.

Components: The ORF clone is ion-exchange column purified and shipped in a 2D barcoded Matrix tube

containing 10ug of transfection-ready, dried plasmid DNA (reconstitute with 100 ul of water).

Reconstitution Method: 1. Centrifuge at 5,000xg for 5min.

2. Carefully open the tube and add 100ul of sterile water to dissolve the DNA.

3. Close the tube and incubate for 10 minutes at room temperature.

4. Briefly vortex the tube and then do a quick spin (less than 5000xg) to concentrate the liquid

at the bottom.

5. Store the suspended plasmid at -20°C. The DNA is stable for at least one year from date of

shipping when stored at -20°C.

Note: Plasmids are not sterile. For experiments where strict sterility is required, filtration with

0.22um filter is required.

RefSeq: <u>BC061081.1</u>

RefSeq Size: 924 bp



RefSeq ORF: 371 bp Locus ID: 66654 Cytogenetics: 9 A5.3

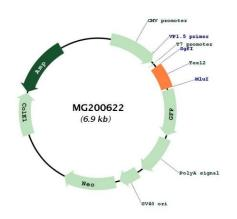
Gene Summary: Component of the transverse central element of synaptonemal complexes (SCS), formed

between homologous chromosomes during meiotic prophase (PubMed:16968740). Requires

SYCP1 in order to be incorporated into the central element (PubMed:16968740).

[UniProtKB/Swiss-Prot Function]

Product images:



Circular map for MG200622