

Product datasheet for MG200566

Ccl24 (NM 019577) Mouse Tagged ORF Clone

Product data:

Product Type: Expression Plasmids

Product Name: Ccl24 (NM_019577) Mouse Tagged ORF Clone

Tag: TurboGFP

Symbol: Ccl24

Synonyms: CKb-6; MPIF-2; Scya24

Mammalian Cell

Selection:

Neomycin

Vector: pCMV6-AC-GFP (PS100010)

E. coli Selection: Ampicillin (100 ug/mL)

ORF Nucleotide >MG200566 representing NM_019577

Sequence: Red=Cloning site Blue=ORF Green=Tags(s)

TTTTGTAATACGACTCACTATAGGGCCGGCCGGGAATTCGTCGACTGGATCCGGTACCGAGGAGATCTGCC

GCCGCGATCGCC

ATGGCGGGCTCTGCTACGATCGTTGCCGGCCTCCTTCTCCTGGTAGCCTGCGCGTGTTGCATCTTCCCCA
TAGATTCTGTGACCATCCCCTCATCTTGCTGCACGTCCTTTATTTCCAAGAAAATTCCAGAAAACCGAGT
GGTTAGCTACCAGTTGGCCAACGGCAGCATCTGTCCCAAGGCAGGGGTCATCTTCATCACCAAGAAGGGC
CATAAGATCTGTACTGACCCCAAGCTGCTGTGGGTTCAGAGGCACATACAAAAACTGGATGCCAAGAAAA
ACCAGCCTTCTAAAGGGGCCAAGGCAGTGAGAACCCAAGTTTGCTGTCCAGAGACCCCTTGGCAATAGCAC

CGAGGTT

ACGCGTACGCGGCCGCTCGAG - GFP Tag - GTTTAA

Protein Sequence: >MG200566 representing NM_019577

Red=Cloning site Green=Tags(s)

MAGSATIVAGLLLLVACACCIFPIDSVTIPSSCCTSFISKKIPENRVVSYQLANGSICPKAGVIFITKKG

HKICTDPKLLWVQRHIQKLDAKKNQPSKGAKAVRTKFAVQRRRGNSTEV

TRTRPLE - GFP Tag - V

Chromatograms: https://cdn.origene.com/chromatograms/ja2066-a10.zip

Restriction Sites: Sgfl-Mlul




OriGene Technologies, Inc. 9620 Medical Center Drive, Ste 200

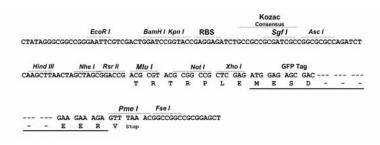
CN: techsupport@origene.cn

Rockville, MD 20850, US Phone: +1-888-267-4436 https://www.origene.com techsupport@origene.com EU: info-de@origene.com



Cloning Scheme:





ACCN: NM_019577

ORF Size: 357 bp

OTI Disclaimer: Due to the inherent nature of this plasmid, standard methods to replicate additional amounts

of DNA in E. coli are highly likely to result in mutations and/or rearrangements. Therefore, OriGene does not guarantee the capability to replicate this plasmid DNA. Additional amounts of DNA can be purchased from OriGene with batch-specific, full-sequence verification at a reduced cost. Please contact our customer care team at customercom or by

calling 301.340.3188 option 3 for pricing and delivery.

The molecular sequence of this clone aligns with the gene accession number as a point of reference only. However, individual transcript sequences of the same gene can differ through naturally occurring variations (e.g. polymorphisms), each with its own valid existence. This clone is substantially in agreement with the reference, but a complete review of all prevailing

variants is recommended prior to use. More info

OTI Annotation: This clone was engineered to express the complete ORF with an expression tag. Expression

varies depending on the nature of the gene.

Components: The ORF clone is ion-exchange column purified and shipped in a 2D barcoded Matrix tube

containing 10ug of transfection-ready, dried plasmid DNA (reconstitute with 100 ul of water).



Reconstitution Method:

- 1. Centrifuge at 5,000xg for 5min.
- 2. Carefully open the tube and add 100ul of sterile water to dissolve the DNA.
- 3. Close the tube and incubate for 10 minutes at room temperature.
- 4. Briefly vortex the tube and then do a quick spin (less than 5000xg) to concentrate the liquid at the bottom.
- 5. Store the suspended plasmid at -20°C. The DNA is stable for at least one year from date of shipping when stored at -20°C.

RefSeq: <u>NM 019577.5</u>

 RefSeq Size:
 1290 bp

 RefSeq ORF:
 360 bp

 Locus ID:
 56221

 UniProt ID:
 Q9JKC0

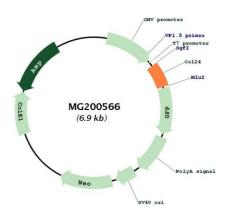
 Cytogenetics:
 5 G2

Gene Summary: Chemotactic for resting T-lymphocytes, and eosinophils. Has lower chemotactic activity for

neutrophils but none for monocytes and activated lymphocytes. Binds to CCR3 (By similarity).

[UniProtKB/Swiss-Prot Function]

Product images:



Circular map for MG200566