

Product datasheet for MG200479

9620 Medical Center Drive, Ste 200 Rockville, MD 20850, US Phone: +1-888-267-4436 https://www.origene.com techsupport@origene.com EU: info-de@origene.com CN: techsupport@origene.cn

OriGene Technologies, Inc.

Ppdpf (NM_025598) Mouse Tagged ORF Clone

Product data:

Product Type: Expression Plasmids

Product Name: Ppdpf (NM 025598) Mouse Tagged ORF Clone

Tag: TurboGFP

Symbol: Ppdpf

Synonyms: 0610012G23Rik; 2610317A05Rik; 2700038C09Rik; 3110053G12Rik

Mammalian Cell

Selection:

Neomycin

Vector: pCMV6-AC-GFP (PS100010)

E. coli Selection: Ampicillin (100 ug/mL)

ORF Nucleotide >MG200479 representing NM_025598

Sequence: Red=Cloning site Blue=ORF Green=Tags(s)

TTTTGTAATACGACTCACTATAGGGCCGGCCGGGAATTCGTCGACTGGATCCGGTACCGAGGAGATCTGCC

GCCGCGATCGCC

ATGGCAGCCATCCCTTCCAGCGGCTCGCTGGCTACCCATGACTACTATCGGCGACGCCTGGGCTCCTCGTCCAGCAGCAGCAGCCCTGGGCTCCTCGGGGAAGTGCCGAGCAGCAGCCGGGCCACCGGGAAGTGCCGAGCAGCCGGGCCAGCTCTTTTTTCGGGAAATCCACACTCCCGTTCATGACTACAGTGTTGGAGTCTCCTGAGCGCTCGGCAGAATCCCCCCAGGTCTCCAGAAGCCCGATGACCTGTGGCCTGACCCTGAAACCATGAAGCAGCAGCCAGTCATCCATTCTGGCCAGACCCAACCCCAGGGACCTTTCC

ACGCGTACGCGGCCGCTCGAG - GFP Tag - GTTTAA

Protein Sequence: >MG200479 representing NM_025598

Red=Cloning site Green=Tags(s)

MAAIPSSGSLVATHDYYRRRLGSSSSSSSGGSAEYPGDAVLQSPGLPKADPGHWWASFFFGKSTLPFMTT

VLESPERSAESPQVSRSPMTCGLTPETMKQQPVIHSGQTNPRDLS

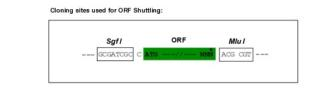
TRTRPLE - GFP Tag - V

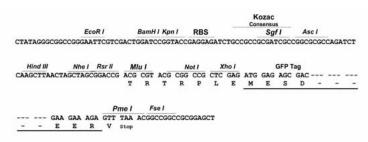
Restriction Sites: Sgfl-Mlul



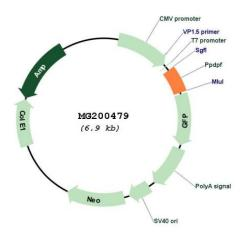


Cloning Scheme:





Plasmid Map:



ACCN: NM_025598

ORF Size: 345 bp

OTI Disclaimer: The molecular sequence of this clone aligns with the gene accession number as a point of

reference only. However, individual transcript sequences of the same gene can differ through naturally occurring variations (e.g. polymorphisms), each with its own valid existence. This clone is substantially in agreement with the reference, but a complete review of all prevailing

variants is recommended prior to use. More info



Ppdpf (NM_025598) Mouse Tagged ORF Clone - MG200479

OTI Annotation: This clone was engineered to express the complete ORF with an expression tag. Expression

varies depending on the nature of the gene.

Components: The ORF clone is ion-exchange column purified and shipped in a 2D barcoded Matrix tube

containing 10ug of transfection-ready, dried plasmid DNA (reconstitute with 100 ul of water).

Reconstitution Method: 1. Centrifuge at 5,000xg for 5min.

2. Carefully open the tube and add 100ul of sterile water to dissolve the DNA.

3. Close the tube and incubate for 10 minutes at room temperature.

4. Briefly vortex the tube and then do a quick spin (less than 5000xg) to concentrate the liquid

at the bottom.

5. Store the suspended plasmid at -20°C. The DNA is stable for at least one year from date of

shipping when stored at -20°C.

RefSeq: <u>NM 025598.3</u>

RefSeq Size: 798 bp
RefSeq ORF: 348 bp
Locus ID: 66496
UniProt ID: Q9CR37
Cytogenetics: 2 H4

Gene Summary: Probable regulator of exocrine pancreas development.[UniProtKB/Swiss-Prot Function]