

Product datasheet for MG200460

Rplp1 (BC092536) Mouse Tagged ORF Clone

Product data:

Product Type: Expression Plasmids

Product Name: Rplp1 (BC092536) Mouse Tagged ORF Clone

Tag: TurboGFP

Symbol: Rplp1

Synonyms: 2410042H16Rik; Arpp1; C430017H15Rik

Mammalian Cell Neomycin

Selection:

Vector: pCMV6-AC-GFP (PS100010)

E. coli Selection: Ampicillin (100 ug/mL)

ORF Nucleotide >MG200460 representing BC092536

Sequence: Red=Cloning site Blue=ORF Green=Tags(s)

TTTTGTAATACGACTCACTATAGGGCGGCCGGGAATTCGTCGACTGGATCCGGTACCGAGGAGATCTGCC

GCCGCGATCGCC

TGGAGGCAAAGAAGAAGAGTCCGAGGAGTCTGAAGATGACATGGGCTTCGGTCTTTTTGAC

ACGCGTACGCGGCCGCTCGAG - GFP Tag - GTTTAA

Protein Sequence: >MG200460 representing BC092536

Red=Cloning site Green=Tags(s)

MASVSELACIYSALILHDDEVTVTEDKINALIKAAGVSVEPFWPGLFAKALANVNIGSLICNVGAGGPAP

AAGAAPAGGAAPSTAAAPAEEKKVEAKKEESEESEDDMGFGLFD

TRTRPLE - GFP Tag - V

Restriction Sites: Sgfl-Mlul



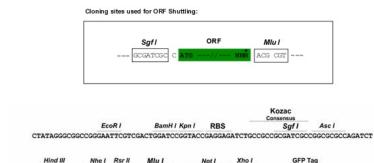
OriGene Technologies, Inc. 9620 Medical Center Drive, Ste 200

CN: techsupport@origene.cn


Rockville, MD 20850, US Phone: +1-888-267-4436 https://www.origene.com techsupport@origene.com EU: info-de@origene.com



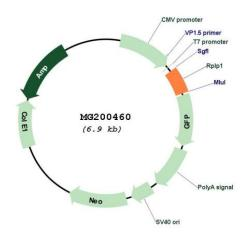
Cloning Scheme:



CAAGCTTAACTAGCTAGCGGACCG ACG CGT ACG CGG CCG CTC GAG ATG GAG AGC GAC



Plasmid Map:



ACCN: BC092536 **ORF Size:** 342 bp

OTI Disclaimer: The molecular sequence of this clone aligns with the gene accession number as a point of

reference only. However, individual transcript sequences of the same gene can differ through naturally occurring variations (e.g. polymorphisms), each with its own valid existence. This clone is substantially in agreement with the reference, but a complete review of all prevailing

variants is recommended prior to use. More info

Rplp1 (BC092536) Mouse Tagged ORF Clone - MG200460

OTI Annotation: This clone was engineered to express the complete ORF with an expression tag. Expression

varies depending on the nature of the gene.

Components: The ORF clone is ion-exchange column purified and shipped in a 2D barcoded Matrix tube

containing 10ug of transfection-ready, dried plasmid DNA (reconstitute with 100 ul of water).

Reconstitution Method: 1. Centrifuge at 5,000xg for 5min.

2. Carefully open the tube and add 100ul of sterile water to dissolve the DNA.

3. Close the tube and incubate for 10 minutes at room temperature.

4. Briefly vortex the tube and then do a quick spin (less than 5000xg) to concentrate the liquid

at the bottom.

5. Store the suspended plasmid at -20°C. The DNA is stable for at least one year from date of

shipping when stored at -20°C.

RefSeq: <u>BC092536.1</u>

RefSeq Size: 627 bp
RefSeq ORF: 344 bp
Locus ID: 56040
Cytogenetics: 9 B

Gene Summary: Plays an important role in the elongation step of protein synthesis.[UniProtKB/Swiss-Prot

Function]