

Product datasheet for MG200427

9620 Medical Center Drive, Ste 200 Rockville, MD 20850, US Phone: +1-888-267-4436 https://www.origene.com techsupport@origene.com EU: info-de@origene.com CN: techsupport@origene.cn

OriGene Technologies, Inc.

6430701C03Rik (BC096375) Mouse Tagged ORF Clone

Product data:

Product Type: Expression Plasmids

Product Name: 6430701C03Rik (BC096375) Mouse Tagged ORF Clone

Tag: TurboGFP

 Symbol:
 6430701C03Rik

 Synonyms:
 6430701C03Rik

Mammalian Cell Neomycin

Selection:

Vector: pCMV6-AC-GFP (PS100010)

E. coli Selection: Ampicillin (100 ug/mL)

ORF Nucleotide >MG200427 representing BC096375

Sequence: Red=Cloning site Blue=ORF Green=Tags(s)

TTTTGTAATACGACTCACTATAGGGCGGCCGGGAATTCGTCGACTGGATCCGGTACCGAGGAGATCTGCC

GCCGCGATCGCC

TTTCTAATGAGACAACGATGGCCATGAAGGACTGCCATACCACCAATAGC

ACGCGTACGCGGCCGCTCGAG - GFP Tag - GTTTAA

Protein Sequence: >MG200427 representing BC096375

Red=Cloning site Green=Tags(s)

MKQRVITQEDYDIFHFGNLSQHLGIKLKLGKFSPYFSHGRHFHLYVDMIEVATGSRKMPSSVCSAECSPG

FRRLWKEGMAACCFVCSPCPENEISNETTMAMKDCHTTNS

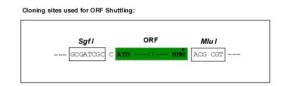
TRTRPLE - GFP Tag - V

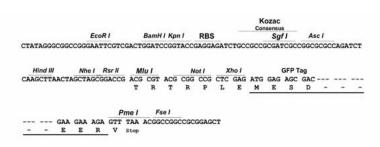
Restriction Sites: Sgfl-Mlul





Cloning Scheme:





ACCN: BC096375

ORF Size:

OTI Disclaimer: The molecular sequence of this clone aligns with the gene accession number as a point of

reference only. However, individual transcript sequences of the same gene can differ through naturally occurring variations (e.g. polymorphisms), each with its own valid existence. This clone is substantially in agreement with the reference, but a complete review of all prevailing

variants is recommended prior to use. More info

OTI Annotation: This clone was engineered to express the complete ORF with an expression tag. Expression

varies depending on the nature of the gene.

Components: The ORF clone is ion-exchange column purified and shipped in a 2D barcoded Matrix tube

containing 10ug of transfection-ready, dried plasmid DNA (reconstitute with 100 ul of water).

Reconstitution Method: 1. Centrifuge at 5,000xg for 5min.

332 bp

2. Carefully open the tube and add 100ul of sterile water to dissolve the DNA.

3. Close the tube and incubate for 10 minutes at room temperature.

4. Briefly vortex the tube and then do a quick spin (less than 5000xg) to concentrate the liquid

at the bottom.

5. Store the suspended plasmid at -20°C. The DNA is stable for at least one year from date of

shipping when stored at -20°C.

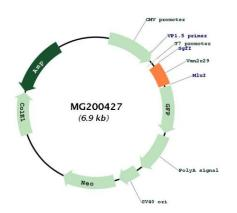
RefSeq: <u>BC096375</u>, <u>AAH96375</u>

RefSeq Size: 1554 bp **RefSeq ORF:** 332 bp



Locus ID: 76229 Cytogenetics: 7 A1

Product images:



Circular map for MG200427