

Product datasheet for MG200389

Pold4 (NM_027196) Mouse Tagged ORF Clone

Product data:

Product Type: Expression Plasmids

Product Name: Pold4 (NM_027196) Mouse Tagged ORF Clone

Tag: TurboGFP

Symbol: Pold4

Synonyms: 2410012M21Rik; Al463381; AW060307; p12; Polds

Mammalian Cell

Selection:

Neomycin

Vector: pCMV6-AC-GFP (PS100010)

E. coli Selection: Ampicillin (100 ug/mL)

ORF Nucleotide >MG200389 representing NM_027196

Sequence: Red=Cloning site Blue=ORF Green=Tags(s)

TTTTGTAATACGACTCACTATAGGGCGGCCGGGAATTCGTCGACTGGATCCGGTACCGAGGAGATCTGCC

GCCGCGATCGCC

ACCCTCACTTCCAATGCAGCCTGTGGCATCTCTACCCACTC

ACGCGTACGCGGCCGCTCGAG - GFP Tag - GTTTAA

Protein Sequence: >MG200389 representing NM_027196

Red=Cloning site Green=Tags(s)

MGRKRFITDSYPVVKKREGPPGHSKGELAPELGEDTQSLSQEETELELLRQFDLAWQYGPCTGITRLQRW

SRAEQMGLKPPLEVYQVLKAHPEDPHFQCSLWHLYPL

TRTRPLE - GFP Tag - V

Restriction Sites: Sgfl-Mlul



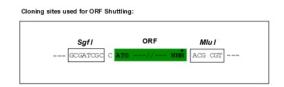
OriGene Technologies, Inc. 9620 Medical Center Drive, Ste 200

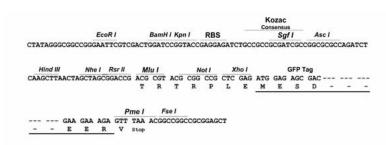
CN: techsupport@origene.cn

Rockville, MD 20850, US Phone: +1-888-267-4436 https://www.origene.com techsupport@origene.com EU: info-de@origene.com

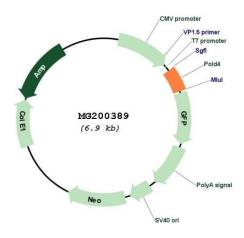


Cloning Scheme:





Plasmid Map:



ACCN: NM_027196

ORF Size: 321 bp

OTI Disclaimer: The molecular sequence of this clone aligns with the gene accession number as a point of

reference only. However, individual transcript sequences of the same gene can differ through naturally occurring variations (e.g. polymorphisms), each with its own valid existence. This clone is substantially in agreement with the reference, but a complete review of all prevailing

variants is recommended prior to use. More info

Pold4 (NM_027196) Mouse Tagged ORF Clone - MG200389

OTI Annotation: This clone was engineered to express the complete ORF with an expression tag. Expression

varies depending on the nature of the gene.

Components: The ORF clone is ion-exchange column purified and shipped in a 2D barcoded Matrix tube

containing 10ug of transfection-ready, dried plasmid DNA (reconstitute with 100 ul of water).

Reconstitution Method: 1. Centrifuge at 5,000xg for 5min.

19 A

2. Carefully open the tube and add 100ul of sterile water to dissolve the DNA.

3. Close the tube and incubate for 10 minutes at room temperature.

4. Briefly vortex the tube and then do a quick spin (less than 5000xg) to concentrate the liquid

at the bottom.

5. Store the suspended plasmid at -20°C. The DNA is stable for at least one year from date of

shipping when stored at -20°C.

RefSeq: <u>NM 027196.4</u>

 RefSeq Size:
 933 bp

 RefSeq ORF:
 324 bp

 Locus ID:
 69745

 UniProt ID:
 Q9CWP8

Cytogenetics:

Gene Summary: As a component of the tetrameric DNA polymerase delta complex (Pol-delta4), plays a role in

high fidelity genome replication and repair. Within this complex, increases the rate of DNA synthesis and decreases fidelity by regulating POLD1 polymerase and proofreading 3' to 5' exonuclease activity. Pol-delta4 participates in Okazaki fragment processing, through both the short flap pathway, as well as a nick translation system. Under conditions of DNA replication stress, required for the repair of broken replication forks through break-induced replication (BIR), a mechanism that may induce segmental genomic duplications of up to 200 kb.

Involved in Pol-delta4 translesion synthesis (TLS) of templates carrying O6-methylguanine or abasic sites. Its degradation in response to DNA damage is required for the inhibition of fork

progression and cell survival.[UniProtKB/Swiss-Prot Function]