

Product datasheet for MG200367

Ift20 (BC002040) Mouse Tagged ORF Clone

Product data:

Product Type: Expression Plasmids

Product Name: Ift20 (BC002040) Mouse Tagged ORF Clone

Tag: TurboGFP

Symbol: Ift20

Synonyms: RP23-399H5.8

Mammalian Cell Neomycin

Selection:

Vector: pCMV6-AC-GFP (PS100010)

E. coli Selection: Ampicillin (100 ug/mL)

ORF Nucleotide >MG200367 representing BC002040

Sequence: Red=Cloning site Blue=ORF Green=Tags(s)

TTTTGTAATACGACTCACTATAGGGCGGCCGGGAATTCGTCGACTGGATCCGGTACCGAGGAGATCTGCC

GCCGCGATCGCC

ATGGCCAAGGACATCTTGGGCGAGGCAGGCTGCATTTTGATGAACTGAACAAGCTCCGAGTGTTGGACC CAGAGGTCACCCAGCAGACTGTGGAGCTCAAGGAGGAGTGCAAGGACTTTGTGGACAAAATTGGCCAGTT TCAGAAAATTGGTGGTGGTCTAATTGAGCTTGTTGATCAGCTTGCCAAAGAAGCAGAAACGAGAAGATG AAGGCCATTGGTGCTCGGAACTTGCTGAAGTCCATAGCGAAGCAGAGAAGCCCAGCAGCAGCAGCAGCTGC

AGGCCCTGATAGCAGAAAAGAAGACGCAGCTAGAAAGG

ACGCGTACGCGGCCGCTCGAG - GFP Tag - GTTTAA

Protein Sequence: >MG200367 representing BC002040

Red=Cloning site Green=Tags(s)

 ${\tt MAKDILGEAGLHFDELNKLRVLDPEVTQQTVELKEECKDFVDKIGQFQKIVGGLIELVDQLAKEAENEKM}$

KAIGARNLLKSIAKQREAQQQQLQALIAEKKTQLER

TRTRPLE - GFP Tag - V

Restriction Sites: Sgfl-Mlul



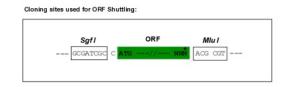
OriGene Technologies, Inc. 9620 Medical Center Drive, Ste 200

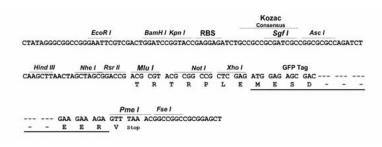
CN: techsupport@origene.cn

Rockville, MD 20850, US Phone: +1-888-267-4436 https://www.origene.com techsupport@origene.com EU: info-de@origene.com



Cloning Scheme:





ACCN: BC002040 **ORF Size:** 318 bp

OTI Disclaimer: The molecular sequence of this clone aligns with the gene accession number as a point of

reference only. However, individual transcript sequences of the same gene can differ through naturally occurring variations (e.g. polymorphisms), each with its own valid existence. This clone is substantially in agreement with the reference, but a complete review of all prevailing

variants is recommended prior to use. More info

OTI Annotation: This clone was engineered to express the complete ORF with an expression tag. Expression

varies depending on the nature of the gene.

Components: The ORF clone is ion-exchange column purified and shipped in a 2D barcoded Matrix tube

containing 10ug of transfection-ready, dried plasmid DNA (reconstitute with 100 ul of water).

Reconstitution Method: 1. Centrifuge at 5,000xg for 5min.

2. Carefully open the tube and add 100ul of sterile water to dissolve the DNA.

3. Close the tube and incubate for 10 minutes at room temperature.

4. Briefly vortex the tube and then do a quick spin (less than 5000xg) to concentrate the liquid

at the bottom.

5. Store the suspended plasmid at -20°C. The DNA is stable for at least one year from date of

shipping when stored at -20°C.

Note: Plasmids are not sterile. For experiments where strict sterility is required, filtration with

0.22um filter is required.

RefSeq: <u>BC002040</u>, <u>AAH02040</u>



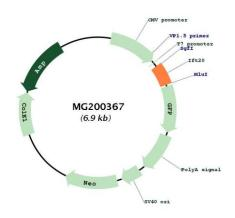
RefSeq Size: 1193 bp
RefSeq ORF: 320 bp
Locus ID: 55978
Cytogenetics: 11 B5

Gene Summary: Part of intraflagellar transport (IFT) particles involved in ciliary process assembly. May play a

role in the trafficking of ciliary membrane proteins from the Golgi complex to the cilium (PubMed:16775004). Regulates the ciliary platelet-derived growth factor receptor-alpha (PDGFRA) signaling pathway. Required for protein stability of E3 ubiquitin ligases CBL and CBLB that mediate ubiquitination and internalization of PDGFRA for proper feedback inhibition of PDGFRA signaling (PubMed:29237719). Essential for male fertility. Plays an important role in spermatogenesis, particularly spermiogenesis, when germ cells form flagella. May play a role in the transport of flagellar proteins ODF2 and SPAG16 to build sperm flagella and in the removal of redundant sperm cytoplasm (PubMed:27682589). Also involved in autophagy since it is required for trafficking of ATG16L and the expansion of the

autophagic compartment (PubMed:24089209).[UniProtKB/Swiss-Prot Function]

Product images:



Circular map for MG200367