

# **Product datasheet for MG200300**

## Ap4s1 (BC001985) Mouse Tagged ORF Clone

**Product data:** 

**Product Type:** Expression Plasmids

**Product Name:** Ap4s1 (BC001985) Mouse Tagged ORF Clone

Tag: TurboGFP

Symbol: Ap4s1

Synonyms: Al314282

Mammalian Cell Neomycin

Selection:

Vector: pCMV6-AC-GFP (PS100010)

E. coli Selection: Ampicillin (100 ug/mL)

ORF Nucleotide >MG200300 representing BC001985

Sequence: Red=Cloning site Blue=ORF Green=Tags(s)

TTTTGTAATACGACTCACTATAGGGCGGCCGGGAATTCGTCGACTGGATCCGGTACCGAGGAGATCTGCC

GCCGCGATCGCC

ACTTCAGCCGAGTGAGT

ACGCGTACGCGGCCGCTCGAG - GFP Tag - GTTTAA

**Protein Sequence:** >MG200300 representing BC001985

Red=Cloning site Green=Tags(s)

MIKFFLMVNKQGQTRLSKYYEHVDINKRALLETEVSKSCLSRSSEQCSFIEYKDFKLIYRQYAALFVVVG

VNDTENEMAIYEFIHNFVEVLDGYFSRVS

TRTRPLE - GFP Tag - V

**Restriction Sites:** Sgfl-Mlul




**OriGene Technologies, Inc.** 9620 Medical Center Drive, Ste 200

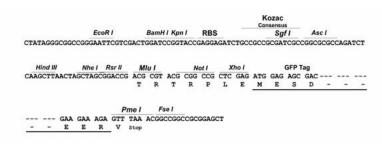
CN: techsupport@origene.cn

Rockville, MD 20850, US Phone: +1-888-267-4436 https://www.origene.com techsupport@origene.com EU: info-de@origene.com

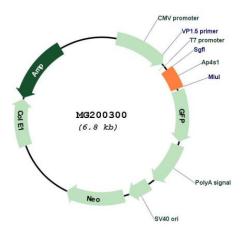


#### **Cloning Scheme:**





#### Plasmid Map:



**ACCN:** BC001985 **ORF Size:** 299 bp

**OTI Disclaimer:** The molecular sequence of this clone aligns with the gene accession number as a point of

reference only. However, individual transcript sequences of the same gene can differ through naturally occurring variations (e.g. polymorphisms), each with its own valid existence. This clone is substantially in agreement with the reference, but a complete review of all prevailing

variants is recommended prior to use. More info

### Ap4s1 (BC001985) Mouse Tagged ORF Clone - MG200300

OTI Annotation: This clone was engineered to express the complete ORF with an expression tag. Expression

varies depending on the nature of the gene.

**Components:** The ORF clone is ion-exchange column purified and shipped in a 2D barcoded Matrix tube

containing 10ug of transfection-ready, dried plasmid DNA (reconstitute with 100 ul of water).

**Reconstitution Method:** 1. Centrifuge at 5,000xg for 5min.

2. Carefully open the tube and add 100ul of sterile water to dissolve the DNA.

3. Close the tube and incubate for 10 minutes at room temperature.

4. Briefly vortex the tube and then do a quick spin (less than 5000xg) to concentrate the liquid

at the bottom.

5. Store the suspended plasmid at -20°C. The DNA is stable for at least one year from date of

shipping when stored at -20°C.

**RefSeq:** <u>BC001985</u>, <u>AAH01985</u>

RefSeq Size: 879 bp
RefSeq ORF: 299 bp
Locus ID: 11782
Cytogenetics: 12 B3

**Gene Summary:** This gene encodes the sigma subunit of the adaptor-related protein complex 4 which

mediates intracellular membrane trafficking along the endocytic and secretory transport pathways. This complex contains four subunits, beta, epsilon, mu, and sigma, and belongs to a family of five adapter protein complexes, including three clathrin-associated complexes and two non clathrin-associated complexes, that localize to different intracellular compartments and mediate membrane vesicle trafficking using distinct pathways. In humans, loss-of-function mutations in this gene have been linked to specific adapter complex 4 deficiency disorders including hereditary spastic paraplegia. Alternate splicing results in multiple

transcript variants. [provided by RefSeq, Jul 2016]