

Product datasheet for MG200249

9620 Medical Center Drive, Ste 200 Rockville, MD 20850, US Phone: +1-888-267-4436 https://www.origene.com

OriGene Technologies, Inc.

techsupport@origene.com EU: info-de@origene.com CN: techsupport@origene.cn

Product data:

Product Type: Expression Plasmids

Product Name: D8Ertd738e (NM_001007571) Mouse Tagged ORF Clone

D8Ertd738e (NM 001007571) Mouse Tagged ORF Clone

Tag:TurboGFPSymbol:D8Ertd738eSynonyms:AA589584

Selection:

Mammalian Cell

Neomycin

Vector: pCMV6-AC-GFP (PS100010)

E. coli Selection: Ampicillin (100 ug/mL)

ORF Nucleotide >MG200249 representing NM_001007571
Sequence: Red=Cloning site Blue=ORF Green=Tags(s)

TTTTGTAATACGACTCACTATAGGGCGGCCGGGAATTCGTCGACTGGATCCGGTACCGAGGAGATCTGCC

GCCGCGATCGCC

CC

ACGCGTACGCGGCCGCTCGAG - GFP Tag - GTTTAA

Protein Sequence: >MG200249 representing NM_001007571

Red=Cloning site Green=Tags(s)

MAQGQRKFQAQKPKSKAAAAERSRGPRKGGRVIAPKKARVVQQQKLKKSLEVGIRKKIEHDVVMKASSSL

PKRLALLKGASKKSEATIPGKTPS

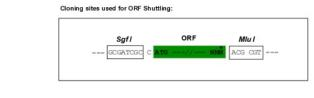
TRTRPLE - GFP Tag - V

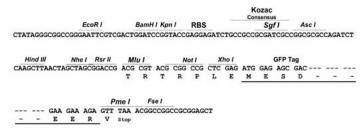
Restriction Sites: Sgfl-Mlul



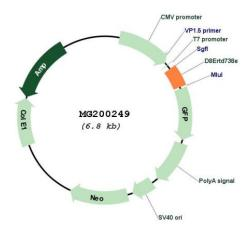


Cloning Scheme:





Plasmid Map:



ACCN: NM_001007571

ORF Size: 282 bp

OTI Disclaimer: The molecular sequence of this clone aligns with the gene accession number as a point of

reference only. However, individual transcript sequences of the same gene can differ through naturally occurring variations (e.g. polymorphisms), each with its own valid existence. This clone is substantially in agreement with the reference, but a complete review of all prevailing

variants is recommended prior to use. More info



D8Ertd738e (NM_001007571) Mouse Tagged ORF Clone - MG200249

OTI Annotation: This clone was engineered to express the complete ORF with an expression tag. Expression

varies depending on the nature of the gene.

Components: The ORF clone is ion-exchange column purified and shipped in a 2D barcoded Matrix tube

containing 10ug of transfection-ready, dried plasmid DNA (reconstitute with 100 ul of water).

Reconstitution Method: 1. Centrifuge at 5,000xg for 5min.

2. Carefully open the tube and add 100ul of sterile water to dissolve the DNA.

3. Close the tube and incubate for 10 minutes at room temperature.

4. Briefly vortex the tube and then do a quick spin (less than 5000xg) to concentrate the liquid

at the bottom.

5. Store the suspended plasmid at -20°C. The DNA is stable for at least one year from date of

shipping when stored at -20°C.

RefSeq: <u>NM 001007571.1</u>, <u>NP 001007572.1</u>

 RefSeq Size:
 603 bp

 RefSeq ORF:
 285 bp

 Locus ID:
 101966

 UniProt ID:
 Q8R1F0

 Cytogenetics:
 8 40.72 cM

Gene Summary: May have a potential role in hypercalcemia of malignancy.[UniProtKB/Swiss-Prot Function]