

Product datasheet for MG200178

Dynlrb2 (BC048623) Mouse Tagged ORF Clone

Product data:

Product Type: Expression Plasmids

Product Name: Dynlrb2 (BC048623) Mouse Tagged ORF Clone

Tag: TurboGFP Symbol: Dynlrb2

Synonyms: 1700009A04Rik; Dncl2b; DNLC2B

Mammalian Cell Neomycin

Selection:

Vector: pCMV6-AC-GFP (PS100010)

E. coli Selection: Ampicillin (100 ug/mL)

ORF Nucleotide >MG200178 representing BC048623

Sequence: Red=Cloning site Blue=ORF Green=Tags(s)

TTTTGTAATACGACTCACTATAGGGCGGCCGGGAATTCGTCGACTGGATCCGGTACCGAGGAGATCTGCC

GCCGCGATCGCC

ATGACAGAAGTGGAGGAAACCCTCAAGAGAATCCAGAGTCACAAAGGGGTCATCGGAACGATGGTGGTCAATGCAGAAGGCATTCCAATCCGAACAACCCTGGACAACTCCACAACGGTTCAGTATGCGGGTCTTCTCCACCCAGCCTGACCATGAAAGCCAAGAGCACAGTCAGGGATATTGACCCCCAGAACGACCTGACTTTTCTTAGG

ATCAGATCGAAGAAACATGAAATCATGGTAGCCCCAGAACCCATG

ACGCGTACGCGGCCGCTCGAG - GFP Tag - GTTTAA

Protein Sequence: >MG200178 representing BC048623

Red=Cloning site Green=Tags(s)

MTEVEETLKRIQSHKGVIGTMVVNAEGIPIRTTLDNSTTVQYAGLLHQLTMKAKSTVRDIDPQNDLTFLR

IRSKKHEIMVAPEPM

TRTRPLE - GFP Tag - V

Restriction Sites: Sgfl-Mlul



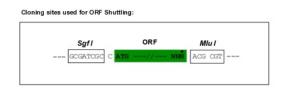
OriGene Technologies, Inc. 9620 Medical Center Drive, Ste 200

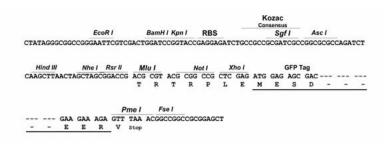
CN: techsupport@origene.cn

Rockville, MD 20850, US Phone: +1-888-267-4436 https://www.origene.com techsupport@origene.com EU: info-de@origene.com



Cloning Scheme:





ACCN: BC048623

ORF Size: 255 bp

OTI Disclaimer: The molecular sequence of this clone aligns with the gene accession number as a point of

reference only. However, individual transcript sequences of the same gene can differ through naturally occurring variations (e.g. polymorphisms), each with its own valid existence. This clone is substantially in agreement with the reference, but a complete review of all prevailing

variants is recommended prior to use. More info

OTI Annotation: This clone was engineered to express the complete ORF with an expression tag. Expression

varies depending on the nature of the gene.

Components: The ORF clone is ion-exchange column purified and shipped in a 2D barcoded Matrix tube

containing 10ug of transfection-ready, dried plasmid DNA (reconstitute with 100 ul of water).

Reconstitution Method: 1. Centrifuge at 5,000xg for 5min.

2. Carefully open the tube and add 100ul of sterile water to dissolve the DNA.

3. Close the tube and incubate for 10 minutes at room temperature.

4. Briefly vortex the tube and then do a quick spin (less than 5000xg) to concentrate the liquid

at the bottom.

5. Store the suspended plasmid at -20°C. The DNA is stable for at least one year from date of

shipping when stored at -20°C.

Note: Plasmids are not sterile. For experiments where strict sterility is required, filtration with

0.22um filter is required.



RefSeq: <u>BC048623.1</u>

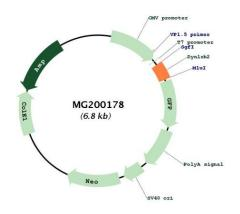
RefSeq Size: 559 bp
RefSeq ORF: 257 bp
Locus ID: 75465
Cytogenetics: 8 E1

Gene Summary: Acts as one of several non-catalytic accessory components of the cytoplasmic dynein 1

complex that are thought to be involved in linking dynein to cargos and to adapter proteins that regulate dynein function. Cytoplasmic dynein 1 acts as a motor for the intracellular retrograde motility of vesicles and organelles along microtubules. [UniProtKB/Swiss-Prot

Function]

Product images:



Circular map for MG200178