

Product datasheet for MG200172

Anapc11 (NM 001038230) Mouse Tagged ORF Clone

Product data:

Product Type: Expression Plasmids

Product Name: Anapc11 (NM_001038230) Mouse Tagged ORF Clone

Tag: TurboGFP Symbol: Anapc11

Synonyms: 1110011I19Rik; R75218

Mammalian Cell Neomycin

Selection:

Vector: pCMV6-AC-GFP (PS100010)

E. coli Selection: Ampicillin (100 ug/mL)

ORF Nucleotide >MG200172 representing NM_001038230 Sequence: Red=Cloning site Blue=ORF Green=Tags(s)

TTTTGTAATACGACTCACTATAGGGCCGGCCGGGAATTCGTCGACTGGATCCGGTACCGAGGAGATCTGCC

GCCGCGATCGCC

ATGAAGGTGAAAATTAAATGTTGGAATGGTGTGGCCACTTGGCTCTGGGTAGCCAATGATGAGAACTGCGGCATCTGCAGGATGGCGTTTAATGGCTGCTGTCCAGACTGTAAGGTGCCTGGTGATGACTGCCCCCTCGTGTGGGGACAGTGCTCCCACTGCTTCCACATGCACTGCATCCTCAAGTGGCTGAATGCGCAGCAGGTGCAG

CAGCACTGCCCCATGTGTCGCCAGGAGTGGAAGTTCAAAGAG

ACGCGTACGCGGCCGCTCGAG - GFP Tag - GTTTAA

Protein Sequence: >MG200172 representing NM_001038230

Red=Cloning site Green=Tags(s)

MKVKIKCWNGVATWLWVANDENCGICRMAFNGCCPDCKVPGDDCPLVWGQCSHCFHMHCILKWLNAQQVQ

QHCPMCRQEWKFKE

TRTRPLE - GFP Tag - V

Restriction Sites: Sgfl-Mlul




OriGene Technologies, Inc. 9620 Medical Center Drive, Ste 200

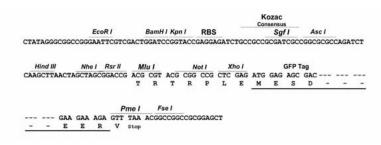
CN: techsupport@origene.cn

Rockville, MD 20850, US Phone: +1-888-267-4436 https://www.origene.com techsupport@origene.com EU: info-de@origene.com

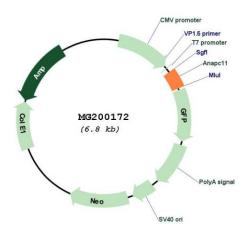


Cloning Scheme:





Plasmid Map:



ACCN: NM 001038230

ORF Size: 3381 bp

OTI Disclaimer: The molecular sequence of this clone aligns with the gene accession number as a point of

reference only. However, individual transcript sequences of the same gene can differ through naturally occurring variations (e.g. polymorphisms), each with its own valid existence. This clone is substantially in agreement with the reference, but a complete review of all prevailing

variants is recommended prior to use. More info

Anapc11 (NM_001038230) Mouse Tagged ORF Clone - MG200172

OTI Annotation: This clone was engineered to express the complete ORF with an expression tag. Expression

varies depending on the nature of the gene.

Components: The ORF clone is ion-exchange column purified and shipped in a 2D barcoded Matrix tube

containing 10ug of transfection-ready, dried plasmid DNA (reconstitute with 100 ul of water).

Reconstitution Method: 1. Centrifuge at 5,000xg for 5min.

2. Carefully open the tube and add 100ul of sterile water to dissolve the DNA.

3. Close the tube and incubate for 10 minutes at room temperature.

4. Briefly vortex the tube and then do a quick spin (less than 5000xg) to concentrate the liquid

at the bottom.

5. Store the suspended plasmid at -20°C. The DNA is stable for at least one year from date of

shipping when stored at -20°C.

RefSeq: <u>NM 001038230.2</u>, <u>NP 001033319.1</u>

RefSeq Size: 3290 bp
RefSeq ORF: 255 bp
Locus ID: 66156
UniProt ID: Q9CPX9
Cytogenetics: 11 E2

Gene Summary: Together with the cullin protein ANAPC2, constitutes the catalytic component of the anaphase

promoting complex/cyclosome (APC/C), a cell cycle-regulated E3 ubiquitin ligase that controls progression through mitosis and the G1 phase of the cell cycle. The APC/C complex acts by mediating ubiquitination and subsequent degradation of target proteins: it mainly mediates the formation of 'Lys-11'-linked polyubiquitin chains and, to a lower extent, the formation of 'Lys-48'- and 'Lys-63'-linked polyubiquitin chains. May recruit the E2 ubiquitin-conjugating

enzymes to the complex (By similarity).[UniProtKB/Swiss-Prot Function]