

Product datasheet for MG200118

Pcp2 (BC028982) Mouse Tagged ORF Clone

Product data:

Product Type: Expression Plasmids

Product Name: Pcp2 (BC028982) Mouse Tagged ORF Clone

Tag: TurboGFP

Symbol: Pcp2

Synonyms: L7; Pcp-2

Mammalian Cell Neomycin

Selection:

Vector: pCMV6-AC-GFP (PS100010)

E. coli Selection: Ampicillin (100 ug/mL)

ORF Nucleotide >MG200118 representing BC028982

Sequence: Red=Cloning site Blue=ORF Green=Tags(s)

TTTTGTAATACGACTCACTATAGGGCGGCCGGGAATTCGTCGACTGGATCCGGTACCGAGGAGATCTGCC

GCCGCGATCGCC

CCACATAGCTCTCTAAATCTA

ACGCGTACGCGGCCGCTCGAG - GFP Tag - GTTTAA

Protein Sequence: >MG200118 representing BC028982

Red=Cloning site Green=Tags(s)

 ${\tt MEEQRCSLQAGPGQNPESQGGPAPEMDNLMDMLVNTQGRRMDDQRVTVNSLPGFQPIGPKVGDVQITCET}$

PHSSLNL

TRTRPLE - GFP Tag - V

Restriction Sites: Sgfl-Mlul



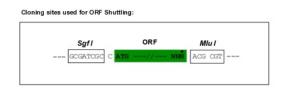
OriGene Technologies, Inc. 9620 Medical Center Drive, Ste 200

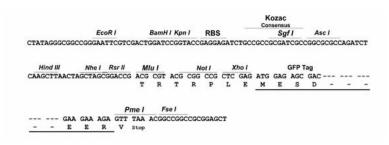
CN: techsupport@origene.cn

Rockville, MD 20850, US Phone: +1-888-267-4436 https://www.origene.com techsupport@origene.com EU: info-de@origene.com

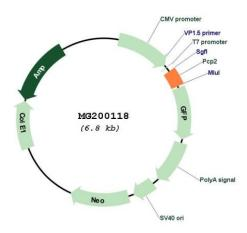


Cloning Scheme:





Plasmid Map:



ACCN: BC028982 **ORF Size:** 233 bp

OTI Disclaimer: The molecular sequence of this clone aligns with the gene accession number as a point of

reference only. However, individual transcript sequences of the same gene can differ through naturally occurring variations (e.g. polymorphisms), each with its own valid existence. This clone is substantially in agreement with the reference, but a complete review of all prevailing

variants is recommended prior to use. More info



Pcp2 (BC028982) Mouse Tagged ORF Clone - MG200118

OTI Annotation: This clone was engineered to express the complete ORF with an expression tag. Expression

varies depending on the nature of the gene.

Components: The ORF clone is ion-exchange column purified and shipped in a 2D barcoded Matrix tube

containing 10ug of transfection-ready, dried plasmid DNA (reconstitute with 100 ul of water).

Reconstitution Method: 1. Centrifuge at 5,000xg for 5min.

2. Carefully open the tube and add 100ul of sterile water to dissolve the DNA.

3. Close the tube and incubate for 10 minutes at room temperature.

4. Briefly vortex the tube and then do a quick spin (less than 5000xg) to concentrate the liquid

at the bottom.

5. Store the suspended plasmid at -20°C. The DNA is stable for at least one year from date of

shipping when stored at -20°C.

 RefSeq:
 BC028982

 RefSeq Size:
 1489 bp

 RefSeq ORF:
 233 bp

 Locus ID:
 18545

 Cytogenetics:
 8 1.92 cM

Gene Summary: May function as a cell-type specific modulator for G protein-mediated cell signaling.

[UniProtKB/Swiss-Prot Function]