

# **Product datasheet for MG200113**

## Pkia (NM\_008862) Mouse Tagged ORF Clone

**Product data:** 

**Product Type:** Expression Plasmids

Product Name: Pkia (NM 008862) Mouse Tagged ORF Clone

Tag: TurboGFP

Symbol: Pkia

Synonyms: Al415001; PKlalpha

Mammalian Cell Neomycin

Selection:

**Vector:** pCMV6-AC-GFP (PS100010)

E. coli Selection: Ampicillin (100 ug/mL)

ORF Nucleotide >MG200113 representing NM\_008862

Sequence: Red=Cloning site Blue=ORF Green=Tags(s)

TTTTGTAATACGACTCACTATAGGGCGGCCGGGAATTCGTCGACTGGATCCGGTACCGAGGAGATCTGCC

GCCGCGATCGCC

ATGACTGATGTGGAAACTACGTATGCAGATTTCATTGCTTCAGGAAGAACAGGTAGAAGAAATGCAATAC ATGATATCCTGGTTTCCTCTGCAAGTGGCAACAGCAATGAATTAGCCTTAAAACTAGCAGGCCTTGATAT CAACAAGACAGAAGGTGAAGATGATGGACAGAAGATCCACCGAACAAAGTGGAGAAGCCCAGGGAGAA

**GCAGCCAAGTCTGAAAGC** 

ACGCGTACGCGGCCGCTCGAG - GFP Tag - GTTTAA

**Protein Sequence:** >MG200113 representing NM\_008862

Red=Cloning site Green=Tags(s)

 ${\tt MTDVETTYADFIASGRTGRRNAIHDILVSSASGNSNELALKLAGLDINKTEGEDDGQRSSTEQSGEAQGE}$ 

AAKSES

TRTRPLE - GFP Tag - V

Restriction Sites: Sgfl-Mlul




**OriGene Technologies, Inc.** 9620 Medical Center Drive, Ste 200

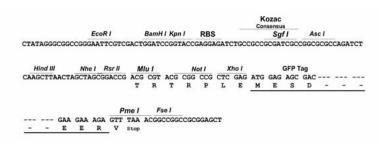
CN: techsupport@origene.cn

Rockville, MD 20850, US Phone: +1-888-267-4436 https://www.origene.com techsupport@origene.com EU: info-de@origene.com

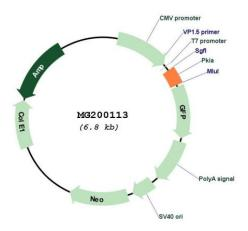


#### **Cloning Scheme:**





#### Plasmid Map:



**ACCN:** NM\_008862 **ORF Size:** 228 bp

**OTI Disclaimer:** The molecular sequence of this clone aligns with the gene accession number as a point of

reference only. However, individual transcript sequences of the same gene can differ through naturally occurring variations (e.g. polymorphisms), each with its own valid existence. This clone is substantially in agreement with the reference, but a complete review of all prevailing

variants is recommended prior to use. More info

### Pkia (NM\_008862) Mouse Tagged ORF Clone - MG200113

**OTI Annotation:** This clone was engineered to express the complete ORF with an expression tag. Expression

varies depending on the nature of the gene.

**Components:** The ORF clone is ion-exchange column purified and shipped in a 2D barcoded Matrix tube

containing 10ug of transfection-ready, dried plasmid DNA (reconstitute with 100 ul of water).

**Reconstitution Method:** 1. Centrifuge at 5,000xg for 5min.

2. Carefully open the tube and add 100ul of sterile water to dissolve the DNA.

3. Close the tube and incubate for 10 minutes at room temperature.

4. Briefly vortex the tube and then do a quick spin (less than 5000xg) to concentrate the liquid

at the bottom.

5. Store the suspended plasmid at -20°C. The DNA is stable for at least one year from date of

shipping when stored at -20°C.

**RefSeq:** <u>NM 008862.3</u>, <u>NP 032888.1</u>

RefSeq Size: 3683 bp
RefSeq ORF: 231 bp
Locus ID: 18767
UniProt ID: P63248
Cytogenetics: 3 A1

**Gene Summary:** Extremely potent competitive inhibitor of cAMP-dependent protein kinase activity, this

protein interacts with the catalytic subunit of the enzyme after the cAMP-induced dissociation

of its regulatory chains.[UniProtKB/Swiss-Prot Function]