

## **Product datasheet for CR562955**

## **Tissue Total RNA, Skin**

## **Product data:**

**Product Type:** Total RNA

**Disease State:** Cancer

**Diagnosis Category:** Melanoma

Tissue: Skin

Frozen Sample ID: FR000015A1

Case ID: CU0000000590

Prep: 1

Vial ID: RN00000069

Tissue of Origin: Skin

Site of Finding: Lymph node

**Appearance:** Tumor

Sample Diagnosis (from Malignant melanoma, metastatic

Pathology Verification):

Normal: 0%

Lesional: 0%

Tumor: 85%

Tumor Hypo/Acellular 10%

Stroma:

Tumor Hypercellular 0%

Stroma:

Necrosis: 5%

Pathology Verification Melanoma metastasized to lymph node

notes from H&E review:

Bioanalyzer Ratio 1.07

(28S/18S):

OriGene Technologies, Inc.

9620 Medical Center Drive, Ste 200 Rockville, MD 20850, US Phone: +1-888-267-4436 https://www.origene.com techsupport@origene.com EU: info-de@origene.com CN: techsupport@origene.cn





CASE Diagnosis (from medical center path report):

Malignant melanoma, metastatic

**Age:** 56

Gender: Male

Tumor Grade: Not Reported

Minimum Stage

Ш

Grouping:

T (Extent of Primary

Tumor):

TX

N (Lymph node

N3

metastasis):

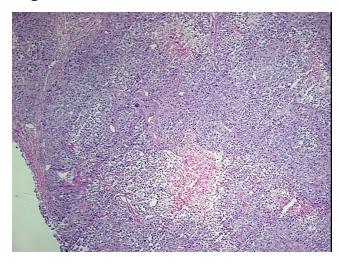
M (Distant metastasis): MX

**Storage:** Store tissue total RNA at -80°C.

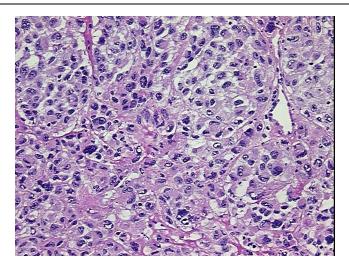
Stability: These products are stable for one year from date of shipping when stored at -80°C without

repeated freeze/thaws.

## **Product images:**



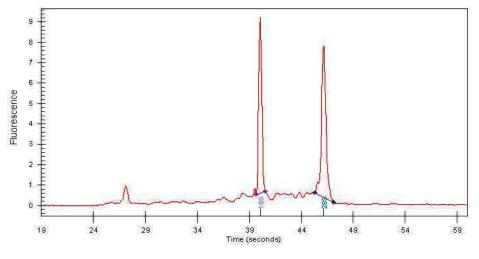
4x Image



20x Image



RNA Gel Image



RNA Electropherogram Image



RNA RT-PCR Image

