

## Product datasheet for CR562801

## Tissue Total RNA, Skin

## **Product data:**

**Product Type:** Total RNA

**Disease State:** Cancer

**Diagnosis Category:** Melanoma

Tissue: Skin

Frozen Sample ID: FR000067E9

Case ID: CU0000001673

Prep: 1

RN00003D05 Vial ID:

Tissue of Origin: Skin

Site of Finding: Small intestine

Appearance: Tumor

Sample Diagnosis (from Malignant melanoma, metastatic

Pathology Verification):

Normal: 0%

Lesional: 0%

85% Tumor:

Tumor Hypo/Acellular 5%

Stroma:

Tumor Hypercellular

Stroma:

10% **Necrosis:** 

**Pathology Verification** tumor stroma: 100% desmoplasia

notes from H&E review:

**Bioanalyzer Ratio** 

(28S/18S):

1.44

0%

OriGene Technologies, Inc.

9620 Medical Center Drive, Ste 200 Rockville, MD 20850, US Phone: +1-888-267-4436 https://www.origene.com techsupport@origene.com EU: info-de@origene.com

CN: techsupport@origene.cn





CASE Diagnosis (from medical center path report):

Malignant melanoma, metastatic

Age:

Gender: Male

Tumor Grade: Not Reported

Minimum Stage

IV

36

Grouping:

T (Extent of Primary

Tumor):

ΤX

N (Lymph node

NX

metastasis):

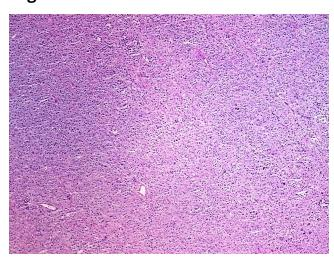
M (Distant metastasis): M1c

**Storage:** Store tissue total RNA at -80°C.

**Stability:** These products are stable for one year from date of shipping when stored at -80°C without

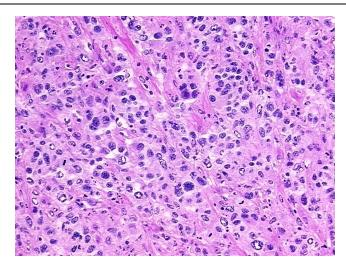
repeated freeze/thaws.

## **Product images:**

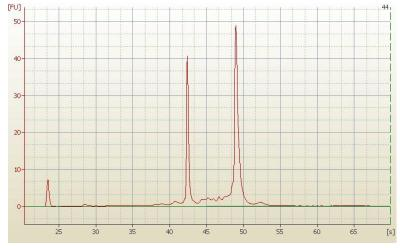


4x Image





20x Image



RNA Electropherogram Image



RNA RT-PCR Image