

Product datasheet for CR562745

Tissue Total RNA, Skin

Product data:

Product Type: Total RNA

Disease State: Cancer

Diagnosis Category: Melanoma

Tissue: Skin

Frozen Sample ID: FR00016E78

Case ID: CU0000005040

Prep: 2

RN00003CD7 Vial ID:

Tissue of Origin: Skin

Site of Finding: Lymph node

Appearance: Tumor

Sample Diagnosis (from Malignant melanoma, metastatic

Pathology Verification):

Normal: 0%

Lesional: 0%

90% Tumor:

Tumor Hypo/Acellular 9%

Stroma:

Tumor Hypercellular 0%

Stroma:

Necrosis: 1%

Pathology Verification malignant melanoma metastasized to lymph node

notes from H&E review:

Bioanalyzer Ratio

(28S/18S):

1.86

OriGene Technologies, Inc.

9620 Medical Center Drive, Ste 200 Rockville, MD 20850, US Phone: +1-888-267-4436 https://www.origene.com techsupport@origene.com EU: info-de@origene.com CN: techsupport@origene.cn





CASE Diagnosis (from medical center path

Malignant melanoma, metastatic

report):

Age: 51

Gender: Male

Tumor Grade: Not Reported

Minimum Stage

Ш

Grouping:

T (Extent of Primary

TX

Tumor):

N (Lymph node

N1

metastasis):

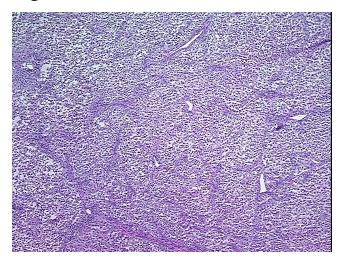
M (Distant metastasis): MX

Storage: Store tissue total RNA at -80°C.

Stability: These products are stable for one year from date of shipping when stored at -80°C without

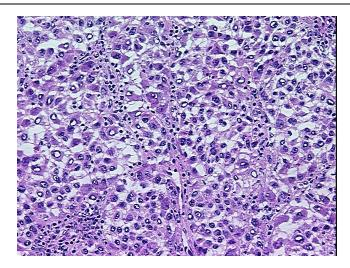
repeated freeze/thaws.

Product images:

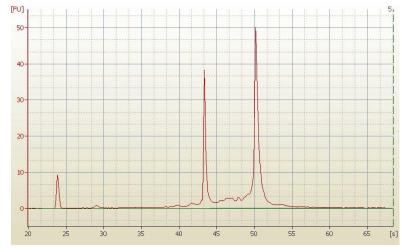


4x Image





20x Image



RNA Electropherogram Image



RNA RT-PCR Image