

Product datasheet for CR562674

Tissue Total RNA, Endometrium

Product data:

Product Type: Total RNA

Disease State: Cancer

Diagnosis Category: Endometrial Cancer

Tissue: Endometrium

Frozen Sample ID: FR000053AC

Case ID: CU0000001485

Prep: 1

Vial ID: RN00003A09

Tissue of Origin: Endometrium

Site of Finding: Uterus
Appearance: Tumor

Sample Diagnosis (from

Pathology Verification):

Adenocarcinoma of endometrium, endometrioid

Normal: 0%

Lesional: 0%

Tumor: 90%

Tumor Hypo/Acellular

Tumor Hypercellular

Stroma:

10%

1.56

0%

Stroma:

Necrosis: 0%

Pathology Verification

notes from H&E review:

n H&E review:

Bioanalyzer Ratio

(28S/18S):

Tumor: with neuroendocrine features

OriGene Technologies, Inc.

9620 Medical Center Drive, Ste 200 Rockville, MD 20850, US Phone: +1-888-267-4436 https://www.origene.com techsupport@origene.com EU: info-de@origene.com

CN: techsupport@origene.cn





CASE Diagnosis (from medical center path report):

Adenocarcinoma of endometrium, endometrioid

Age: 56

Gender: Female

Tumor Grade: FIGO G3: Poorly differentiated

Minimum Stage

IC

Grouping:

T (Extent of Primary

Tumor):

T1c

N (Lymph node

N0

metastasis):

M (Distant metastasis): MX

Diagnostic Test Results: Proliferation index ~ PI,High; Progesterone receptor ~ PR! by IHC,Positive; Synaptophysin ~

SYN! by IHC,Negative; Estrogen receptor ~ ER! by IHC,Positive; Chromogranin A ~ Parathyroid

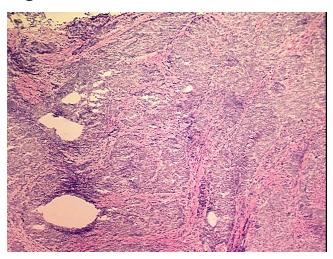
secretory protein 1! by IHC, Positive, focal

Storage: Store tissue total RNA at -80°C.

Stability: These products are stable for one year from date of shipping when stored at -80°C without

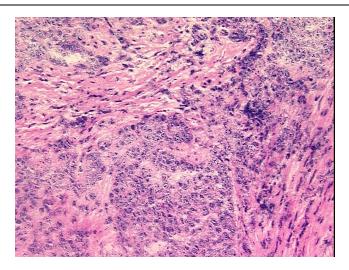
repeated freeze/thaws.

Product images:

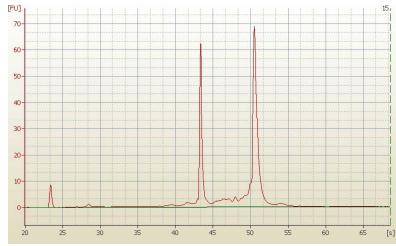


4x Image





20x Image



RNA Electropherogram Image



RNA RT-PCR Image