

Product datasheet for CR562651

Tissue Total RNA, Lymphoid tissue

Product data:

Product Type: Total RNA

Disease State: Cancer

Diagnosis Category: Lymphoma

Tissue: Lymphoid tissue

Frozen Sample ID: FR00005641

Case ID: CU0000001517

Prep: 2

Vial ID: RN000016D1

Tissue of Origin: Lymphoid tissue

Site of Finding: Lymph node

Appearance: Tumor

Sample Diagnosis (from

Pathology Verification):

Lymphoma, follicular

Lymphoma, follicular

Normal: 40%

Lesional: 0%

Tumor: 55%

Tumor Hypo/Acellular

Stroma:

Tumor Hypercellular 0%

Stroma:

Necrosis: 0%

Bioanalyzer Ratio

(28S/18S):

1.66

51

5%

CASE Diagnosis (from

medical center path

report):

Age:

OriGene Technologies, Inc.

9620 Medical Center Drive, Ste 200 Rockville, MD 20850, US Phone: +1-888-267-4436 https://www.origene.com techsupport@origene.com EU: info-de@origene.com

CN: techsupport@origene.cn





Gender: Male

Tumor Grade: WHO Grade III

Minimum Stage

Grouping:

ı

T (Extent of Primary

Tumor):

Not applicable

N (Lymph node

Not applicable

metastasis):
M (Distant metastasis):

Not applicable

Diagnostic Test Results:

CD3 ~ Leu4 ~ UCHT1 ! by FC,Negative; CD19 ~ B4 ~ Leu12 ! by IHC,Positive; CD22 ~ Leu14 ! by IHC,Positive; CD33 ~ My9 ! by IHC,Negative; CD45RO ~ A6 ~ UCHL1 ! by IHC,Positive; Kappa

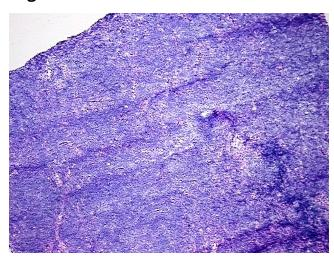
light chain! by IHC, Negative; CD8 ~ Leu2a ~ T8! by I

Storage: Store tissue total RNA at -80°C.

Stability: These products are stable for one year from date of shipping when stored at -80°C without

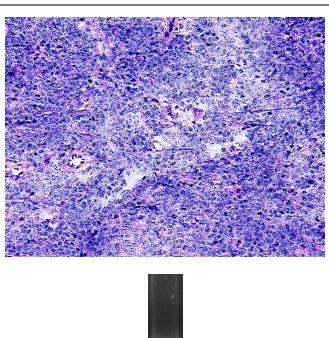
repeated freeze/thaws.

Product images:



4x Image

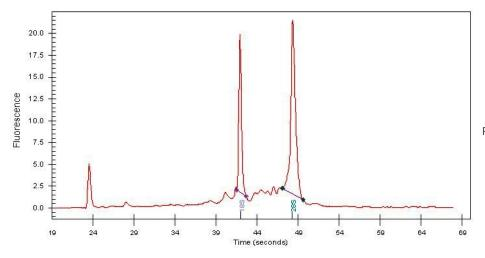




20x Image



RNA Gel Image



RNA Electropherogram Image





RNA RT-PCR Image