

Product datasheet for CR562497

Tissue Total RNA, Ovary: left

Product data:

Product Type: Total RNA

Disease State: Cancer

Diagnosis Category: Ovarian Cancer

Tissue: Ovary

Frozen Sample ID: FR000363CD CI0000017562 Case ID:

Prep: 1

RN000039BE Vial ID:

Tissue of Origin: Ovary: left Site of Finding: Ovary: left

Appearance: Tumor

Sample Diagnosis (from Adenocarcinoma of ovary, serous

Pathology Verification):

Normal: 20% Lesional: 0%

60% Tumor:

Tumor Hypo/Acellular 20%

Stroma:

Tumor Hypercellular 0%

Stroma:

0% **Necrosis:**

Bioanalyzer Ratio 1.96

(28S/18S):

CASE Diagnosis (from Adenocarcinoma of ovary, serous

medical center path

report):

Age:

55



OriGene Technologies, Inc. 9620 Medical Center Drive, Ste 200

CN: techsupport@origene.cn

Rockville, MD 20850, US Phone: +1-888-267-4436 https://www.origene.com techsupport@origene.com EU: info-de@origene.com



Gender: Female

Race: White or Caucasian

Tumor Grade: FIGO G2: Moderately differentiated

Minimum Stage

Grouping:

IIIB

T (Extent of Primary

Tumor):

T3a

N (Lymph node

metastasis):

N0

M (Distant metastasis): MX

Diagnostic Test Results:

Cytokeratins (5 and 6) \sim CK5,6 ! by IHC,Negative; CD66e \sim CEACAM5 ! by IHC,Positive; Tumor

associated glycoprotein-72 ~ TAG-72 ~ B72.3 antigen! by IHC,Positive; CD15 ~ Lewis X ~ Leu

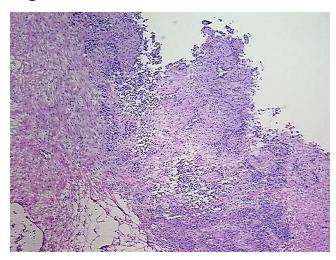
M1! by IHC, Equivocal; Calretinin, Negative

Storage: Store tissue total RNA at -80°C.

Stability: These products are stable for one year from date of shipping when stored at -80°C without

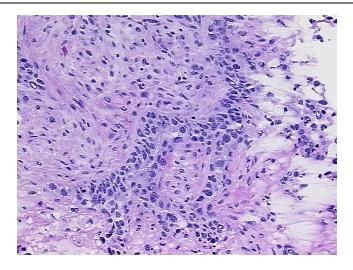
repeated freeze/thaws.

Product images:

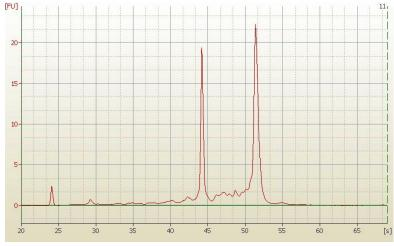


4x Image





20x Image



RNA Electropherogram Image



RNA RT-PCR Image