

Product datasheet for CR562462

Tissue Total RNA, Lymphoid tissue

Product data:

Product Type: Total RNA

Disease State: Cancer

Diagnosis Category: Lymphoma

Tissue: Lymphoid tissue

Frozen Sample ID: FR5B346E34

Case ID: CI0000018988

Prep: 2

Vial ID: RN00003A85

Tissue of Origin: Lymphoid tissue

Site of Finding: Pancreas

Appearance: Tumor

Sample Diagnosis (from Lymphoma, large B-cell, diffuse

1.5

Pathology Verification):

Normal: 0%

Lesional: 0%

Tumor: 75%

Tumor Hypo/Acellular 0%

Stroma:

Tumor Hypercellular 25%

Stroma:

Necrosis: 0%

Bioanalyzer Ratio

(28S/18S):

Lymphoma, large B-cell, diffuse

CASE Diagnosis (from medical center path

report):

Age: 58



OriGene Technologies, Inc. 9620 Medical Center Drive, Ste 200

CN: techsupport@origene.cn

Rockville, MD 20850, US Phone: +1-888-267-4436 https://www.origene.com techsupport@origene.com EU: info-de@origene.com Gender:

Male

Race:

White or Caucasian

Tumor Grade:

Not Reported

Minimum Stage

Grouping:

IJΕ

T (Extent of Primary

Tumor):

Not applicable

N (Lymph node

metastasis):

Not applicable

M (Distant metastasis):

Not applicable

Diagnostic Test Results:

CD3 polyclonal,Positive in scattered cells; CD45 ~ Leukocyte common antigen! by IHC,Positive; CD79a ~ Ig alpha! by IHC,Positive; Cytokeratin AE1/AE3 ~ AE1/AE3! by

IHC, Negative; CD20 ~ B1 ~ Leu16! by IHC, Negative

Storage:

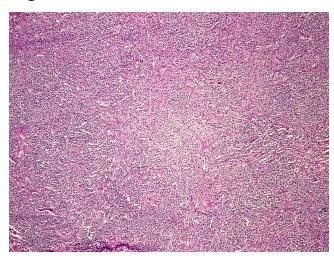
Store tissue total RNA at -80°C.

Stability:

These products are stable for one year from date of shipping when stored at -80°C without

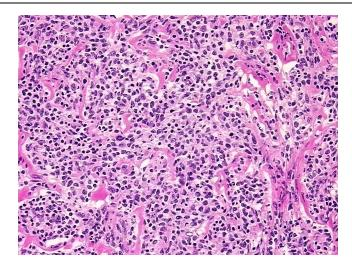
repeated freeze/thaws.

Product images:

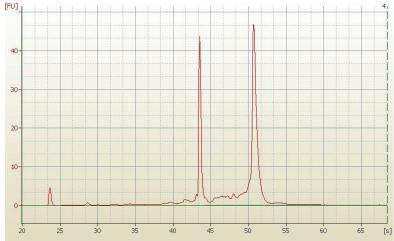


4x Image





20x Image



RNA Electropherogram Image



RNA RT-PCR Image