

Product datasheet for CR562146

Tissue Total RNA, Lymphoid tissue

Product data:

Product Type: Total RNA

Disease State: Cancer

Diagnosis Category: Lymphoma

Tissue: Lymphoid tissue

Frozen Sample ID: FR00030FD9

Case ID: CU0000011138

Prep: 1

Vial ID: RN00001965

Tissue of Origin: Lymphoid tissue

Site of Finding: Lymph node

Appearance: Tumor

Sample Diagnosis (from

Pathology Verification):

Lymphoma, follicular

Normal: 0%

Lesional: 0%

Tumor: 95%

Tumor Hypo/Acellular

Stroma:

Tumor Hypercellular 5%

Stroma:

Necrosis: 0%

Pathology Verification

notes from H&E review:

1.44

0%

Bioanalyzer Ratio

(28S/18S):

OriGene Technologies, Inc.

9620 Medical Center Drive, Ste 200 Rockville, MD 20850, US Phone: +1-888-267-4436 https://www.origene.com techsupport@origene.com EU: info-de@origene.com CN: techsupport@origene.cn



hypo/acellular stroma: 100% fibrosis



CASE Diagnosis (from medical center path report):

Lymphoma, follicular

Age: 57

Gender: Female

Tumor Grade: WHO Grade I

Minimum Stage

Ш

Grouping:

T (Extent of Primary

Tumor):

Not applicable

N (Lymph node

Not applicable

metastasis):

M (Distant metastasis): Not applicable

Diagnostic Test Results: CD3 ~ Leu4 ~ UCHT1! by IHC, Negative; BCL2 oncoprotein! by IHC, Positive; CD79a ~ Ig alpha!

by IHC,Positive; CD20 ~ B1 ~ Leu16! by IHC,Positive

Storage: Store tissue total RNA at -80°C.

Stability: These products are stable for one year from date of shipping when stored at -80°C without

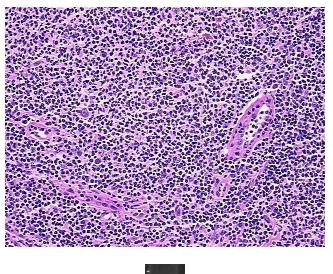
repeated freeze/thaws.

Product images:



4x Image

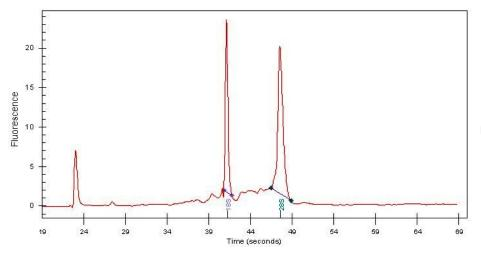




20x Image

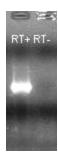


RNA Gel Image



RNA Electropherogram Image





RNA RT-PCR Image