

Product datasheet for CR562028

Tissue Total RNA, Lymphoid tissue

Product data:

Product Type: Total RNA

Disease State: Cancer

Diagnosis Category: Lymphoma

Tissue: Lymphoid tissue

Frozen Sample ID: FR0002967D

Case ID: CU0000006821

Prep: 3

Vial ID: RN00003A90

Tissue of Origin: Lymphoid tissue

Site of Finding: Lung

Appearance: Tumor

Sample Diagnosis (from Lymphoma, extranodal marginal zone B-cell

Pathology Verification):

Normal: 0%

Lesional: 0%

Tumor: 90%

Tumor Hypo/Acellular 10%

Stroma:

Tumor Hypercellular 0%

Stroma:

Necrosis: 0%

Pathology Verification

notes from H&E review:

Bioanalyzer Ratio

(28S/18S):

1.3



9620 Medical Center Drive, Ste 200 Rockville, MD 20850, US Phone: +1-888-267-4436 https://www.origene.com techsupport@origene.com EU: info-de@origene.com CN: techsupport@origene.cn



Marginal zone B-cell lymphoma of the "BALT" type (bronchial associated lymphoid tissue).



CASE Diagnosis (from medical center path report):

Lymphoma, extranodal marginal zone B-cell

Age: 53

Gender: Male

Tumor Grade: Not Reported

Minimum Stage

Stage

Grouping:

T (Extent of Primary

Tumor):

Not applicable

ΙE

N (Lymph node

metastasis):

Not applicable

M (Distant metastasis): Not applicable

Diagnostic Test Results: CD3 ~ Leu4 ~ UCHT1! by FC, Negative; CD19 ~ B4 ~ Leu12! by IHC, Positive; CD22 ~ Leu14! by

IHC,Positive; CD33 ~ My9! by IHC,Negative; Kappa light chain! by IHC,Positive; CD8 ~ Leu2a ~

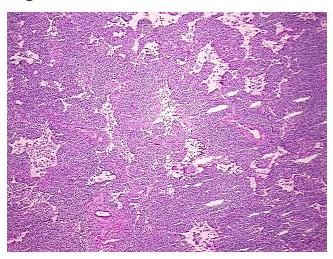
T8! by IHC, Negative; Lambda light chain! by IHC, Ne

Storage: Store tissue total RNA at -80°C.

Stability: These products are stable for one year from date of shipping when stored at -80°C without

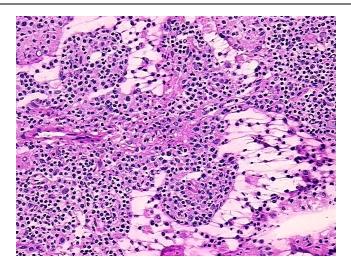
repeated freeze/thaws.

Product images:

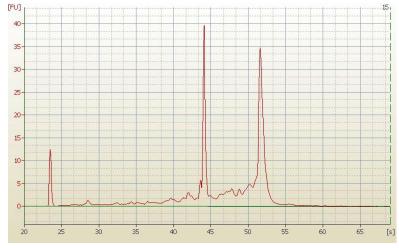


4x Image





20x Image



RNA Electropherogram Image



RNA RT-PCR Image