

Product datasheet for CR561982

Tissue Total RNA, Skin

Product data:

Product Type: Total RNA

Disease State: Cancer

Diagnosis Category: Melanoma

Tissue: Skin

Frozen Sample ID: FR0003B030

Case ID: CU0000014651

Prep: 1

RN00003CFB Vial ID:

Tissue of Origin: Skin

Site of Finding: Kidney

Appearance: Tumor

Sample Diagnosis (from Malignant melanoma, metastatic

Pathology Verification):

Normal: 0%

Lesional: 0%

80% Tumor:

Tumor Hypo/Acellular 10%

Stroma:

Tumor Hypercellular

Stroma:

Necrosis: 10%

Bioanalyzer Ratio 1.63

(28S/18S):

CASE Diagnosis (from Malignant melanoma, metastatic

0%

medical center path

report):

50 Age:



OriGene Technologies, Inc. 9620 Medical Center Drive, Ste 200

CN: techsupport@origene.cn

Rockville, MD 20850, US Phone: +1-888-267-4436 https://www.origene.com techsupport@origene.com EU: info-de@origene.com



Gender: Female

Tumor Grade: Not Reported

Minimum Stage

Grouping:

IV

T (Extent of Primary

Tumor):

TX

N (Lymph node

metastasis):

NX

M (Distant metastasis): M1c

Diagnostic Test Results: Cytokeratin (Pan) ~ Keratin, Pan! by IHC, Negative; MART-1 ~ Melanoma Marker ~ Melan-

A,Negative; S100 protein,Positive, strong; HMB45 melanoma antigen ~ GP100! by

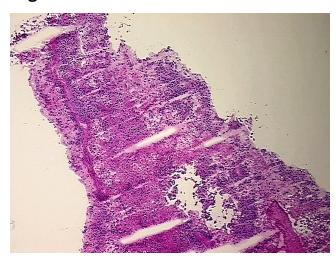
IHC,Positive

Storage: Store tissue total RNA at -80°C.

Stability: These products are stable for one year from date of shipping when stored at -80°C without

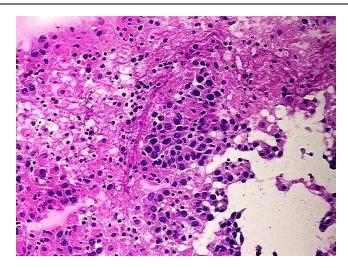
repeated freeze/thaws.

Product images:

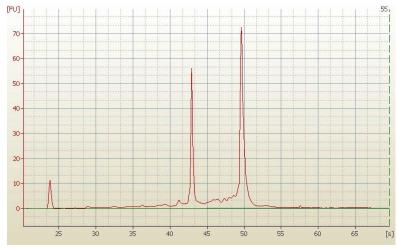


4x Image





20x Image



RNA Electropherogram Image



RNA RT-PCR Image