

## Product datasheet for CR561961

### Tissue Total RNA, Lymphoid tissue

#### **Product data:**

**Product Type:** Total RNA

**Disease State:** Cancer

**Diagnosis Category:** Lymphoma

Tissue: Lymphoid tissue

Frozen Sample ID: FR00042007

CU0000014828 Case ID:

Prep: 1

RN00003A98 Vial ID:

Tissue of Origin: Lymphoid tissue

Site of Finding: Lymph node

Appearance: Tumor

Sample Diagnosis (from Lymphoma, nodal marginal zone B-cell

Pathology Verification):

Normal: 0%

Lesional: 0%

85% Tumor:

Tumor Hypo/Acellular 0%

Stroma:

Tumor Hypercellular 15%

Stroma:

0% **Necrosis:** 

**Bioanalyzer Ratio** 1.4

(28S/18S):

**CASE Diagnosis (from** Lymphoma, nodal marginal zone B-cell

medical center path

report):

38 Age:



OriGene Technologies, Inc. 9620 Medical Center Drive, Ste 200

CN: techsupport@origene.cn

Rockville, MD 20850, US Phone: +1-888-267-4436 https://www.origene.com techsupport@origene.com EU: info-de@origene.com

#### Tissue Total RNA, Lymphoid tissue - CR561961

Gender: Male

**Tumor Grade:** See pathology report

Minimum Stage

**Grouping:** 

- 1

T (Extent of Primary

Tumor):

Not applicable

N (Lymph node

metastasis):

Not applicable

M (Distant metastasis): Not applicable

Diagnostic Test Results: CD5 ~ Leu1! by IHC, Negative; CD10 ~ CALLA ~ Common ALL antigen! by IHC, Negative; CD23 ~

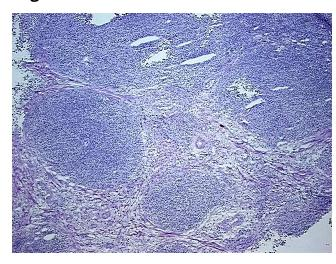
FceRII! by IHC, Negative

Storage: Store tissue total RNA at -80°C.

**Stability:** These products are stable for one year from date of shipping when stored at -80°C without

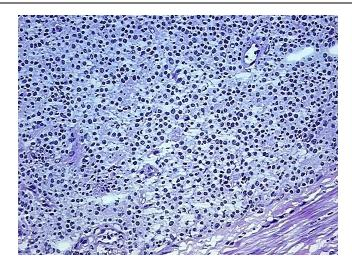
repeated freeze/thaws.

# **Product images:**

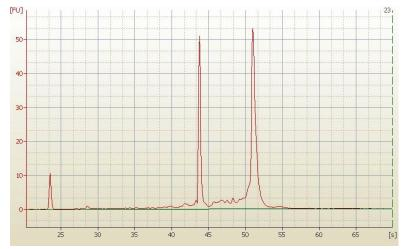


4x Image





20x Image



RNA Electropherogram Image



RNA RT-PCR Image