

## **Product datasheet for CR561917**

## Tissue Total RNA, Lymphoid tissue

## **Product data:**

**Product Type:** Total RNA

**Disease State:** Cancer

**Diagnosis Category:** Lymphoma

Tissue: Lymphoid tissue

Frozen Sample ID: FR00045349

CU0000018816 Case ID:

Prep: 1

RN00003AA3 Vial ID:

Tissue of Origin: Lymphoid tissue

Site of Finding: Lymph node

Appearance: Tumor

Sample Diagnosis (from Lymphoma, non-Hodgkin B-cell

Pathology Verification):

Normal: 5%

Lesional: 0%

90% Tumor: 5%

Tumor Hypo/Acellular

Stroma:

Tumor Hypercellular 0%

Stroma:

0% **Necrosis:** 

**Bioanalyzer Ratio** 1.4

(28S/18S):

Lymphoma, non-Hodgkin B-cell

**CASE Diagnosis (from** medical center path

report):

59 Age:



OriGene Technologies, Inc. 9620 Medical Center Drive, Ste 200

CN: techsupport@origene.cn

Rockville, MD 20850, US Phone: +1-888-267-4436 https://www.origene.com techsupport@origene.com EU: info-de@origene.com



Gender: Male

**Tumor Grade:** See pathology report

Minimum Stage

Grouping:

T (Extent of Primary

Tumor):

Not applicable

N (Lymph node

metastasis):

Not applicable

M (Distant metastasis): Not applicable

**Diagnostic Test Results:** Other immunophenotype tests, Negative; Other immunophenotype tests, Negative; Other

immunophenotype tests, Negative; Other immunophenotype tests, Positive; Other

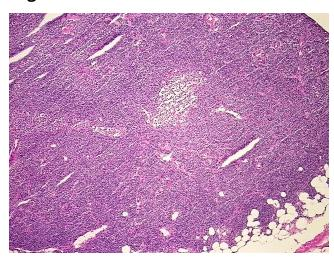
immunophenotype tests,Positive; Other immunophenotype tests,Positive

Storage: Store tissue total RNA at -80°C.

These products are stable for one year from date of shipping when stored at -80°C without Stability:

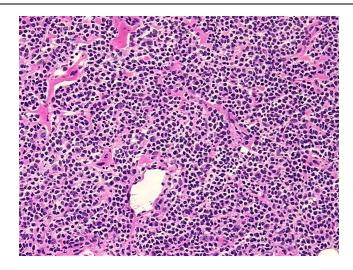
repeated freeze/thaws.

## **Product images:**

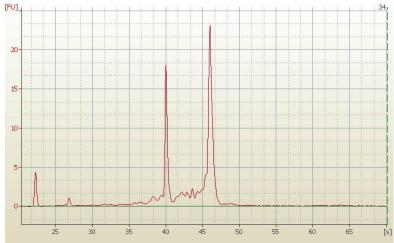


4x Image





20x Image



RNA Electropherogram Image



RNA RT-PCR Image