

## **Product datasheet for CR561895**

## Tissue Total RNA, Lymphoid tissue

## **Product data:**

Product Type: Total RNA

**Disease State:** Cancer

**Diagnosis Category:** Lymphoma

Tissue: Lymphoid tissue

Frozen Sample ID: FR0003EC13

Case ID: CU0000016155

Prep: 2

Vial ID: RN00003A9C

Tissue of Origin: Lymphoid tissue

Site of Finding: Lymph node

**Appearance:** Tumor

Sample Diagnosis (from Lymphoma, follicular

Pathology Verification):

Normal: 0%

Lesional: 0%

Tumor: 90%

Tumor Hypo/Acellular 0%

Stroma:

Tumor Hypercellular 10%

Stroma:

Necrosis: 0%

Bioanalyzer Ratio

(28S/18S):

Lymphoma, follicular

1.9

CASE Diagnosis (from

medical center path

report):

**Age:** 58



**OriGene Technologies, Inc.** 9620 Medical Center Drive, Ste 200

CN: techsupport@origene.cn

Rockville, MD 20850, US Phone: +1-888-267-4436 https://www.origene.com techsupport@origene.com EU: info-de@origene.com



**Gender:** Female

Tumor Grade: WHO Grade I

Minimum Stage

**Grouping:** 

Ш

T (Extent of Primary

Tumor):

Not applicable

N (Lymph node

metastasis):

Not applicable

M (Distant metastasis):

Not applicable

**Diagnostic Test Results:** 

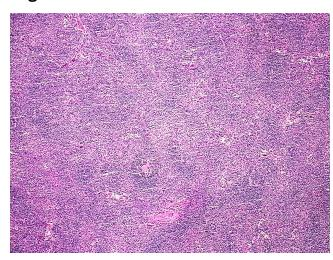
CD19  $\sim$  B4  $\sim$  Leu12! by IHC,Positive; Lambda light chain! by IHC,Positive, monoclonal; BCL6 oncoprotein! by IHC,Negative; CD5  $\sim$  Leu1! by IHC,Negative; CD10  $\sim$  CALLA  $\sim$  Common ALL antigen! by IHC,Positive; CD20  $\sim$  B1  $\sim$  Leu16! by IHC,Positive

Storage: Store tissue total RNA at -80°C.

**Stability:** These products are stable for one year from date of shipping when stored at -80°C without

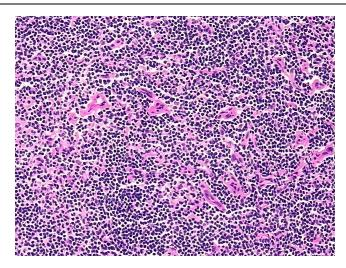
repeated freeze/thaws.

## **Product images:**

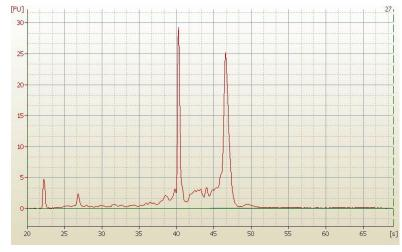


4x Image





20x Image



RNA Electropherogram Image



RNA RT-PCR Image