

## **Product datasheet for CR561884**

## Tissue Total RNA, Lymphoid tissue

## **Product data:**

Product Type: Total RNA

**Disease State:** Cancer

**Diagnosis Category:** Lymphoma

Tissue: Lymphoid tissue

Frozen Sample ID: FR00043046

Case ID: CU0000018779

Prep: 1

Vial ID: RN00003AA0

Tissue of Origin: Lymphoid tissue

Site of Finding: Testis

**Appearance:** Tumor

Sample Diagnosis (from Lymphoma, large B-cell, diffuse

Pathology Verification):

Normal: 0%

Lesional: 0%

Tumor: 80%

Tumor Hypo/Acellular 10%

Stroma:

Tumor Hypercellular

Stroma:

Necrosis: 10%

Bioanalyzer Ratio

(28S/18S):

1.6

0%

CASE Diagnosis (from

medical center path

report):

Lymphoma, large B-cell, diffuse

**Age:** 84

**OriGene Technologies, Inc.** 9620 Medical Center Drive, Ste 200

CN: techsupport@origene.cn

Rockville, MD 20850, US Phone: +1-888-267-4436 https://www.origene.com techsupport@origene.com EU: info-de@origene.com



Gender: Male

Tumor Grade: Not Reported

Minimum Stage

Grouping:

ΙE

T (Extent of Primary

Tumor):

Not applicable

N (Lymph node

metastasis):

Not applicable

M (Distant metastasis): No

Not applicable

**Diagnostic Test Results:** 

CD3 polyclonal, Negative; CD45RO  $\sim$  A6  $\sim$  UCHL1 ! by IHC, Negative; CD79a  $\sim$  Ig alpha ! by

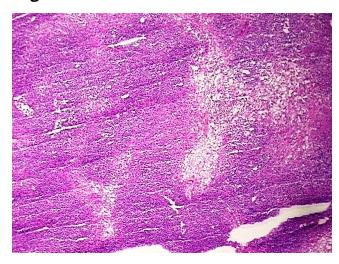
IHC,Positive; CD20 ~ B1 ~ Leu16! by IHC,Positive

**Storage:** Store tissue total RNA at -80°C.

**Stability:** These products are stable for one year from date of shipping when stored at -80°C without

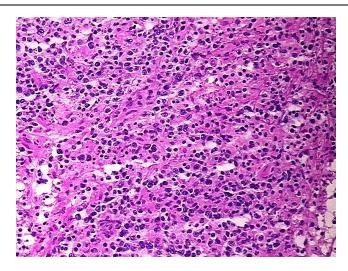
repeated freeze/thaws.

## **Product images:**

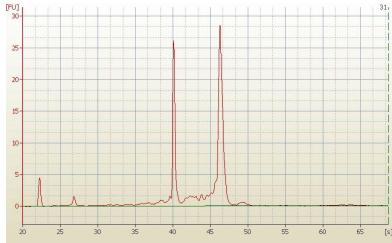


4x Image





20x Image



RNA Electropherogram Image



RNA RT-PCR Image