

## Product datasheet for CR561881

## Tissue Total RNA, Lymphoid tissue

## **Product data:**

**Product Type:** Total RNA

**Disease State:** Cancer

**Diagnosis Category:** Lymphoma

Tissue: Lymphoid tissue

Frozen Sample ID: FR000449DE

CU0000018800 Case ID:

Prep: 1

RN00003AA2 Vial ID:

Tissue of Origin: Lymphoid tissue

Site of Finding: Tonsil

Appearance: Tumor

Sample Diagnosis (from

Pathology Verification):

Normal: 25%

Lesional: 0%

75% Tumor:

Tumor Hypo/Acellular

Stroma:

Tumor Hypercellular

Stroma:

0% **Necrosis:** 

**Bioanalyzer Ratio** 

(28S/18S):

0%

0%

1.6

**CASE Diagnosis (from** 

medical center path

report):

Age:

Lymphoma, follicular

Lymphoma, follicular

79



OriGene Technologies, Inc. 9620 Medical Center Drive, Ste 200

CN: techsupport@origene.cn

Rockville, MD 20850, US Phone: +1-888-267-4436 https://www.origene.com techsupport@origene.com EU: info-de@origene.com



**Gender:** Female

Tumor Grade: WHO Grade I

Minimum Stage

**Grouping:** 

ΙE

T (Extent of Primary

Tumor):

Not applicable

N (Lymph node metastasis):

Not applicable

M (Distant metastasis):

Not applicable

**Diagnostic Test Results:** 

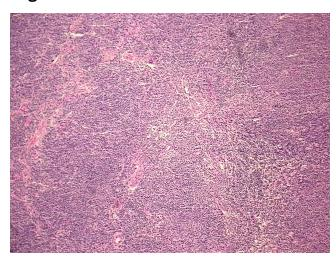
CD3  $\sim$  Leu4  $\sim$  UCHT1 ! by IHC,Negative; Other immunophenotype tests,Negative; Other immunophenotype tests,Positive; CD45RO  $\sim$  A6  $\sim$  UCHL1 ! by IHC,Negative; CD79a  $\sim$  Ig alpha ! by IHC,Positive; CD23  $\sim$  FceRII !

Storage: Store tissue total RNA at -80°C.

Stability: These products are stable for one year from date of shipping when stored at -80°C without

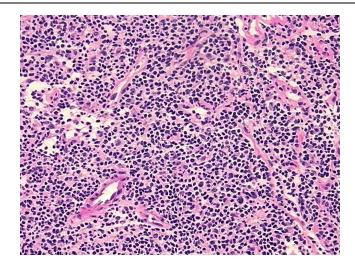
repeated freeze/thaws.

## **Product images:**

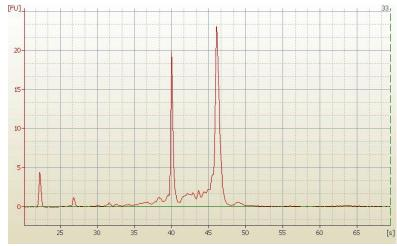


4x Image





20x Image



RNA Electropherogram Image



RNA RT-PCR Image