

Product datasheet for CR561839

Tissue Total RNA, Lymphoid tissue

Product data:

Product Type: Total RNA

Disease State: Cancer

Diagnosis Category: Lymphoma

Tissue: Lymphoid tissue

Frozen Sample ID: FR0002E589

CU0000011479 Case ID:

Prep: 1

RN000016C8 Vial ID:

Tissue of Origin: Lymphoid tissue

Site of Finding: Lymph node

Appearance: Tumor

Sample Diagnosis (from Lymphoma, follicular

Pathology Verification):

Normal: 2%

Lesional: 0%

98% Tumor:

0% Tumor Hypo/Acellular

Stroma:

Tumor Hypercellular

Stroma:

0% **Necrosis:**

Bioanalyzer Ratio

(28S/18S):

CASE Diagnosis (from Lymphoma, follicular

1.42

0%

medical center path

report):

42 Age:



OriGene Technologies, Inc. 9620 Medical Center Drive, Ste 200

CN: techsupport@origene.cn

Rockville, MD 20850, US Phone: +1-888-267-4436 https://www.origene.com techsupport@origene.com EU: info-de@origene.com

Gender: Male

Tumor Grade: WHO Grade III

Minimum Stage

Grouping:

T (Extent of Primary

Tumor):

Not applicable

N (Lymph node

metastasis):

Not applicable

M (Distant metastasis):

Not applicable

Diagnostic Test Results:

CD19 ~ B4 ~ Leu12! by IHC, Positive; Kappa light chain! by IHC, Positive; CD10 ~ CALLA ~

Common ALL antigen! by IHC, Positive; CD23 ~ FceRII! by IHC, Positive; CD20 ~ B1 ~ Leu16! by

IHC,Positive

Storage:

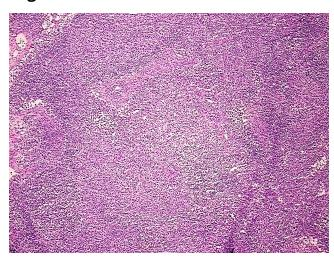
Store tissue total RNA at -80°C.

Stability:

These products are stable for one year from date of shipping when stored at -80°C without

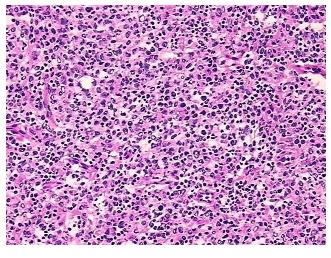
repeated freeze/thaws.

Product images:



4x Image

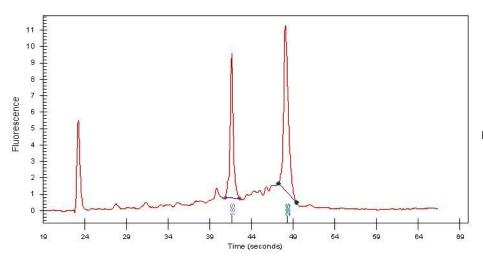




20x Image



RNA Gel Image



RNA Electropherogram Image





RNA RT-PCR Image