

## **Product datasheet for CR561817**

## Tissue Total RNA, Lymphoid tissue

## **Product data:**

**Product Type:** Total RNA

**Disease State:** Cancer

**Diagnosis Category:** Lymphoma

Tissue: Lymphoid tissue

Frozen Sample ID: FR00034DC5

CU0000012810 Case ID:

Prep: 1

RN00001906 Vial ID:

Tissue of Origin: Lymphoid tissue

Site of Finding: Testis Appearance: Tumor

Sample Diagnosis (from Lymphoma, large B-cell, diffuse

Pathology Verification):

0%

0%

1.76

Normal: 10%

Lesional: 0%

90% Tumor:

Tumor Hypo/Acellular

Stroma:

Tumor Hypercellular

Stroma:

0% **Necrosis:** 

**Pathology Verification** 

notes from H&E review:

**Bioanalyzer Ratio** 

(28S/18S):

OriGene Technologies, Inc.

9620 Medical Center Drive, Ste 200 Rockville, MD 20850, US Phone: +1-888-267-4436 https://www.origene.com techsupport@origene.com EU: info-de@origene.com

CN: techsupport@origene.cn



normal: residual seminiferous tubules



CASE Diagnosis (from medical center path report):

Lymphoma, large B-cell, diffuse

**Age:** 63

Gender: Male

Tumor Grade: Not Reported

Minimum Stage

ΙE

Grouping:

T (Extent of Primary

Tumor):

Not applicable

N (Lymph node

Not applicable

metastasis):

Not applicable

M (Distant metastasis):
Diagnostic Test Results:

CD3 ~ Leu4 ~ UCHT1! by IHC,Negative; CD45RO ~ A6 ~ UCHL1! by IHC,Negative; Placental

alkaline phosphatase ~ PLAP! by IHC, Negative; CD79a ~ Ig alpha! by IHC, Positive; CD20 ~ B1

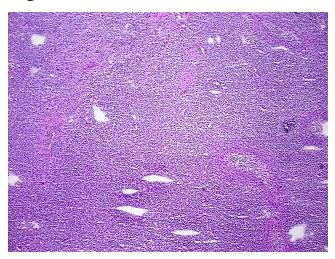
~ Leu16! by IHC, Positive

Storage: Store tissue total RNA at -80°C.

**Stability:** These products are stable for one year from date of shipping when stored at -80°C without

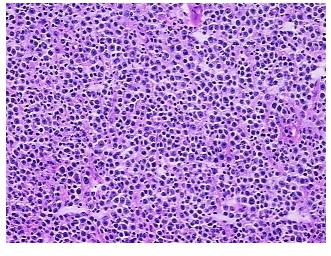
repeated freeze/thaws.

## **Product images:**




4x Image

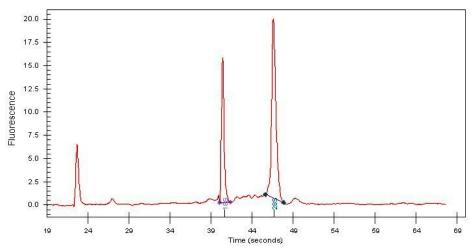




20x Image



RNA Gel Image



RNA Electropherogram Image





RNA RT-PCR Image