

Product datasheet for CR561776

Tissue Total RNA, Lymphoid tissue

Product data:

Product Type: Total RNA

Disease State: Cancer

Diagnosis Category: Lymphoma

Tissue: Lymphoid tissue

Frozen Sample ID: FR0003217F

CU0000012602 Case ID:

Prep: 3

RN00003A93 Vial ID:

Tissue of Origin: Lymphoid tissue

Site of Finding: Lymph node

Appearance: Tumor

Sample Diagnosis (from Lymphoma, lymphoplasmacytic

Pathology Verification):

Normal: 10%

Lesional: 0%

85% Tumor:

Tumor Hypo/Acellular 0%

Stroma:

Tumor Hypercellular 5%

Stroma:

0% **Necrosis:**

Bioanalyzer Ratio 1.52

(28S/18S):

Lymphoma, lymphoplasmacytic

CASE Diagnosis (from medical center path

report):

56 Age:



OriGene Technologies, Inc. 9620 Medical Center Drive, Ste 200

CN: techsupport@origene.cn

Rockville, MD 20850, US Phone: +1-888-267-4436 https://www.origene.com techsupport@origene.com EU: info-de@origene.com



Gender: Female

Tumor Grade: Not Reported

Minimum Stage

Grouping:

- 1

T (Extent of Primary

Tumor):

Not applicable

N (Lymph node

metastasis):

Not applicable

M (Distant metastasis):

Not applicable

Diagnostic Test Results:

CD3 ~ Leu4 ~ UCHT1 ! by IHC,Negative; CD11c ~ Integrin alpha X ~ LeuM5 ! by IHC,Positive; CD19 ~ B4 ~ Leu12 ! by IHC,Positive; CD22 ~ Leu14 ! by IHC,Negative; p53 oncoprotein ~ TP53

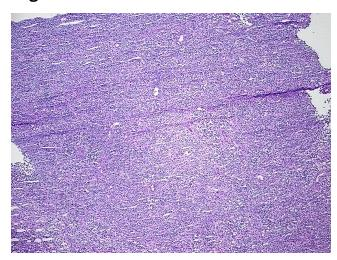
! by IHC,Positive; Ki67 ~ MIB1! by IHC,Positive; Kappa

Storage: Store tissue total RNA at -80°C.

Stability: These products are stable for one year from date of shipping when stored at -80°C without

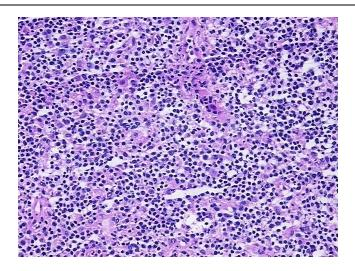
repeated freeze/thaws.

Product images:

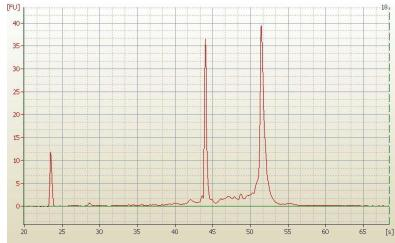


4x Image





20x Image



RNA Electropherogram Image



RNA RT-PCR Image