

Product datasheet for CR561729

Tissue Total RNA, Skin

Product data:

Product Type: Total RNA

Disease State: Cancer

Melanoma **Diagnosis Category:**

Tissue: Skin

Frozen Sample ID: FR0001878D

CU0000005470 Case ID:

Prep: 1

RN00000B57 Vial ID:

Tissue of Origin: Skin

Site of Finding: Lymph node

Appearance: Tumor

Sample Diagnosis (from Malignant melanoma, metastatic

Pathology Verification):

Normal: 10%

Lesional: 0%

80% Tumor:

0% Tumor Hypo/Acellular

Stroma:

Tumor Hypercellular 10%

Stroma:

0% **Necrosis:**

Pathology Verification

notes from H&E review:

Bioanalyzer Ratio

(28S/18S):

Tumor metastasized to axillary lymph node

1.51

OriGene Technologies, Inc.

9620 Medical Center Drive, Ste 200 Rockville, MD 20850, US Phone: +1-888-267-4436 https://www.origene.com techsupport@origene.com EU: info-de@origene.com CN: techsupport@origene.cn





CASE Diagnosis (from medical center path report):

Malignant melanoma, metastatic

Age: 56

Gender: Male

Tumor Grade: Not Reported

Minimum Stage

IIIA

Grouping:

T (Extent of Primary

Tumor):

TX

N (Lymph node

N1a

metastasis):

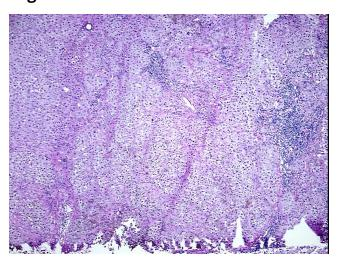
M (Distant metastasis): MX

Storage: Store tissue total RNA at -80°C.

Stability: These products are stable for one year from date of shipping when stored at -80°C without

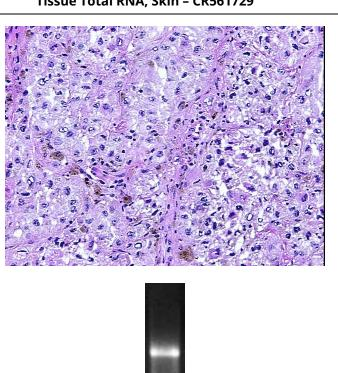
repeated freeze/thaws.

Product images:




4x Image

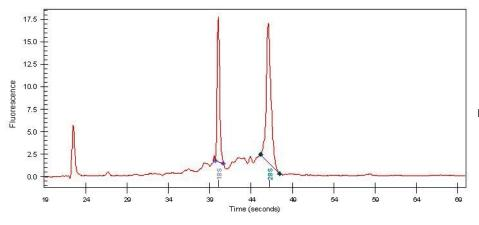




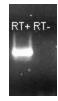
20x Image



RNA Gel Image



RNA Electropherogram Image



RNA RT-PCR Image