

Product datasheet for CR560725

Tissue Total RNA, Lymphoid tissue

Product data:

Product Type: Total RNA

Disease State: Cancer

Diagnosis Category: Lymphoma

Tissue: Lymphoid tissue

Frozen Sample ID: FR0001D102

CI0000006834 Case ID:

Prep: 4

RN00003A82 Vial ID:

Tissue of Origin: Lymphoid tissue

Site of Finding: Mesentery

Appearance: Tumor

Sample Diagnosis (from Lymphoma, large B-cell, diffuse

Pathology Verification):

Normal: 15%

Lesional: 0%

70% Tumor:

Tumor Hypo/Acellular 15%

Stroma:

Tumor Hypercellular 0%

Stroma:

0% **Necrosis:**

Bioanalyzer Ratio 1.26

(28S/18S):

Lymphoma, large B-cell, diffuse

CASE Diagnosis (from medical center path

report):

54 Age:



OriGene Technologies, Inc. 9620 Medical Center Drive, Ste 200

CN: techsupport@origene.cn

Rockville, MD 20850, US Phone: +1-888-267-4436 https://www.origene.com techsupport@origene.com EU: info-de@origene.com

Tissue Total RNA, Lymphoid tissue - CR560725

Gender: Male

Race: White or Caucasian

Tumor Grade: Not Reported

Minimum Stage

Grouping:

IIB

T (Extent of Primary

Tumor):

Not applicable

N (Lymph node

metastasis):

Not applicable

M (Distant metastasis): Not applicable

Diagnostic Test Results: CD3 ~ Leu4 ~ UCHT1! by FC, Negative; CD19 ~ B4 ~ Leu12! by IHC, Negative; CD22 ~ Leu14! by

IHC,Positive; Kappa light chain! by IHC,Positive; BCL2 oncoprotein! by IHC,Positive; CD5 ~

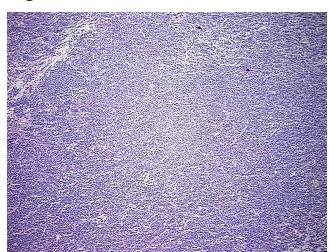
Leu1! by IHC, Negative; CD10 ~ CALLA ~ Common ALL anti

Storage: Store tissue total RNA at -80°C.

Stability: These products are stable for one year from date of shipping when stored at -80°C without

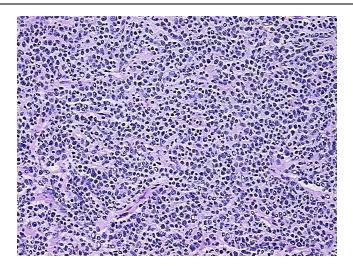
repeated freeze/thaws.

Product images:

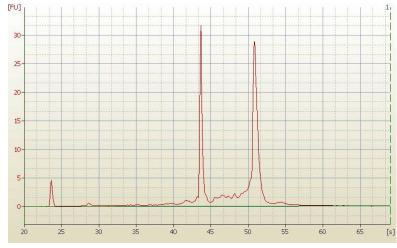


4x Image





20x Image



RNA Electropherogram Image



RNA RT-PCR Image