

Product datasheet for CR560572

Tissue Total RNA, Breast

Product data:

Product Type: Total RNA

Disease State: Cancer

Diagnosis Category: Breast Cancer

Tissue: Breast

Frozen Sample ID: FR0002FC0D

Case ID: CI0000013223

Prep: 1

RN000018FA Vial ID:

Tissue of Origin: Breast Site of Finding: **Breast** Appearance: Tumor

Sample Diagnosis (from

Pathology Verification):

Adenocarcinoma of breast, lobular

Adenocarcinoma of breast, lobular

Normal: 0% Lesional: 0%

90% Tumor:

Tumor Hypo/Acellular

Stroma:

Tumor Hypercellular 0%

Stroma:

Necrosis: 0%

Bioanalyzer Ratio

(28S/18S):

1.57

10%

CASE Diagnosis (from

medical center path

report):

49 Age:

OriGene Technologies, Inc.

9620 Medical Center Drive, Ste 200 Rockville, MD 20850, US Phone: +1-888-267-4436 https://www.origene.com techsupport@origene.com EU: info-de@origene.com CN: techsupport@origene.cn





Gender: Female

Race: White or Caucasian

Tumor Grade: Nottingham G2: 6-7 points Intermediate combined grade (moderately favorable)

Minimum Stage

Grouping:

IIIC

T (Extent of Primary

Tumor):

T2

N (Lymph node

metastasis):

N3

M (Distant metastasis): MX

Diagnostic Test Results: Proliferation index ~ PI,High; Progesterone receptor ~ PR! by IHC,Positive; Estrogen receptor

~ ER! by IHC, Positive; DNA ploidy ~ Cell ploidy, Aneuploid: DI not 0.5 or 1.0 or 2.0; HER2 ~

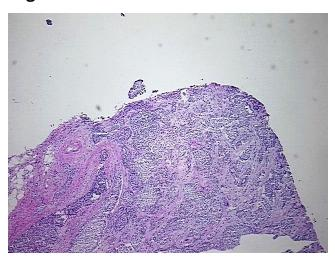
ERBB2 ~ Neu! by IHC, Negative

Storage: Store tissue total RNA at -80°C.

Stability: These products are stable for one year from date of shipping when stored at -80°C without

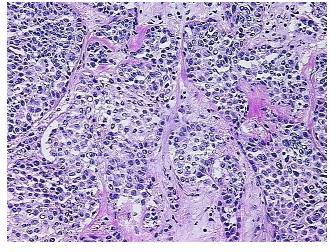
repeated freeze/thaws.

Product images:



4x Image

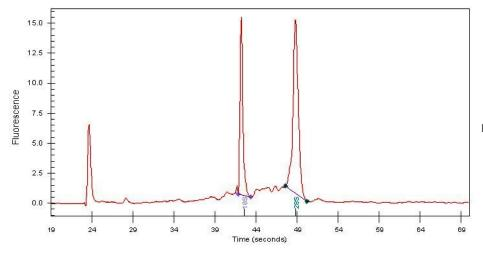




20x Image

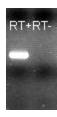


RNA Gel Image



RNA Electropherogram Image





RNA RT-PCR Image