

Product datasheet for CR560451

Tissue Total RNA, Ovary: right

Product data:

Product Type: Total RNA

Disease State: Cancer

Diagnosis Category: Ovarian Cancer

Tissue: Ovary

Frozen Sample ID: FR00003ECF

Case ID: CI0000000098

Prep: 2

Vial ID: RN00000C67

Tissue of Origin: Ovary: right

Site of Finding: Omentum

Appearance: Tumor

Sample Diagnosis (from

Pathology Verification):

Adenocarcinoma of ovary, serous, metastatic

Tumor metastasized to omentum; Sample contains 5% normal omentum

Normal: 5%

Lesional: 0%

Tumor: 85%

0%

Tumor Hypo/Acellular

Stroma:

Tumor Hypercellular 5%

Stroma:


Necrosis: 5%

Pathology Verification

notes from H&E review:

Bioanalyzer Ratio 1.17

(28S/18S):



9620 Medical Center Drive, Ste 200 Rockville, MD 20850, US Phone: +1-888-267-4436 https://www.origene.com techsupport@origene.com EU: info-de@origene.com CN: techsupport@origene.cn





CASE Diagnosis (from medical center path report):

Adenocarcinoma of ovary, serous

Age: 53

Gender: Female

Race: Black or African American

Tumor Grade: FIGO G3: Poorly differentiated

Minimum Stage

Grouping:

Ш

T (Extent of Primary

Tumor):

T3

N (Lymph node

metastasis):

NX

M (Distant metastasis): MX

Diagnostic Test Results: Proliferation index ~ PI,High; Progesterone receptor ~ PR! by IHC,Positive; Estrogen receptor

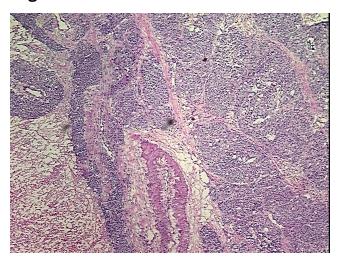
~ ER! by IHC, Positive; DNA ploidy ~ Cell ploidy, Aneuploid: DI not 0.5 or 1.0 or 2.0

Storage: Store tissue total RNA at -80°C.

Stability: These products are stable for one year from date of shipping when stored at -80°C without

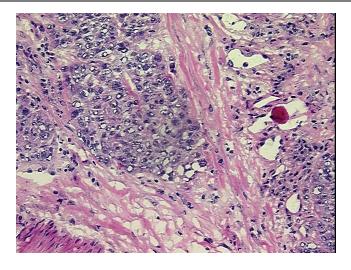
repeated freeze/thaws.

Product images:



4x Image

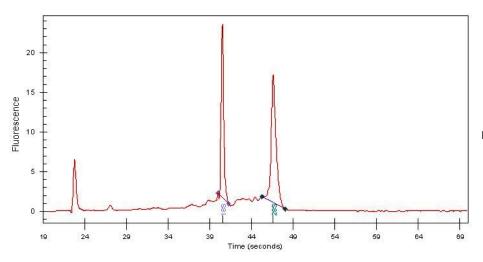




20x Image



RNA Gel Image



RNA Electropherogram Image





RNA RT-PCR Image