

Product datasheet for CR560377

Tissue Total RNA, Lymphoid tissue

Product data:

Product Type: Total RNA

Disease State: Cancer

Diagnosis Category: Lymphoma

Tissue: Lymphoid tissue

Frozen Sample ID: FR0003DBC4

CI0000016710 Case ID:

Prep: 1

RN00003A84 Vial ID:

Tissue of Origin: Lymphoid tissue

Site of Finding: Lymph node

Appearance: Tumor

Sample Diagnosis (from Lymphoma, large B-cell, diffuse

Pathology Verification):

Normal: 0%

Lesional: 0%

90% Tumor:

10%

Tumor Hypo/Acellular

Stroma:

Tumor Hypercellular 0%

Stroma:

0% **Necrosis:**

Bioanalyzer Ratio 1.86

(28S/18S):

CASE Diagnosis (from Lymphoma, large B-cell, diffuse

medical center path

report):

61 Age:

OriGene Technologies, Inc.

9620 Medical Center Drive, Ste 200 Rockville, MD 20850, US Phone: +1-888-267-4436 https://www.origene.com techsupport@origene.com EU: info-de@origene.com CN: techsupport@origene.cn





Gender: Male

Race: White or Caucasian

Tumor Grade: See pathology report

Minimum Stage

Grouping:

-

T (Extent of Primary

Tumor):

Not applicable

N (Lymph node

metastasis):

Not applicable

M (Distant metastasis): Not applicable

Diagnostic Test Results: CD3 ~ Leu4 ~ UCHT1! by IHC,Positive in non-tumor cells; Kappa light chain! by FC,Positive,

monoclonal; CD19 ~ B4 ~ Leu12! by IHC, Positive; CD45RO ~ A6 ~ UCHL1! by IHC, Positive; CD5

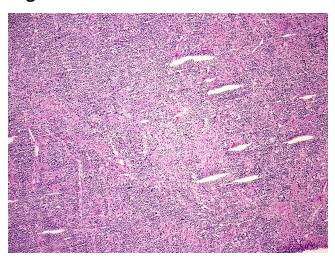
~ Leu1! by IHC, Negative; CD79a ~ Ig alpha! by IHC, Po

Storage: Store tissue total RNA at -80°C.

Stability: These products are stable for one year from date of shipping when stored at -80°C without

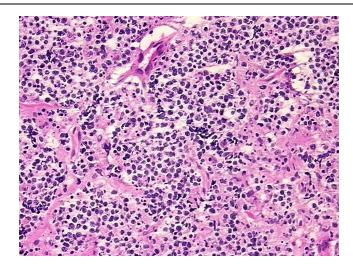
repeated freeze/thaws.

Product images:

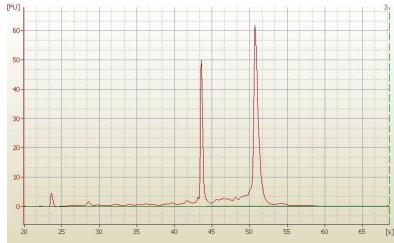


4x Image





20x Image



RNA Electropherogram Image



RNA RT-PCR Image