

## Product datasheet for CR560004

### **Tissue Total RNA, Endometrium**

#### **Product data:**

**Product Type:** Total RNA

**Disease State:** Cancer

**Endometrial Cancer Diagnosis Category:** 

Tissue: Endometrium

Frozen Sample ID: FR65EE20E3

CI0000009783 Case ID:

Prep: 1

RN0000313A Vial ID:

Tissue of Origin: Endometrium

Site of Finding: Ovary

Appearance: Tumor

Sample Diagnosis (from

Pathology Verification):

10%

1.16

Normal: 10%

Lesional: 0%

Tumor: 70%

Tumor Hypo/Acellular

Stroma:

Tumor Hypercellular 0%

Stroma:

**Necrosis:** 10%

**Bioanalyzer Ratio** 

(28S/18S):

Adenocarcinoma of endometrium, serous

Adenocarcinoma of endometrium, serous, metastatic

**CASE Diagnosis (from** medical center path

report):

61 Age:



OriGene Technologies, Inc. 9620 Medical Center Drive, Ste 200

CN: techsupport@origene.cn

Rockville, MD 20850, US Phone: +1-888-267-4436 https://www.origene.com techsupport@origene.com EU: info-de@origene.com

### Tissue Total RNA, Endometrium - CR560004

Gender: Female

Black or African American Race:

**Tumor Grade:** FIGO G3: Poorly differentiated

Minimum Stage

Grouping:

IIIC

T (Extent of Primary

Tumor):

T3c

N (Lymph node

metastasis):

NX

M (Distant metastasis): MX

**Diagnostic Test Results:** 

p53 oncoprotein ~ TP53! by IHC, Positive; Synaptophysin ~ SYN! by IHC, Positive; Cytokeratin 7

~ CK7! by IHC, Positive; Cytokeratin 20 ~ CK20! by IHC, Negative; Chromogranin A ~

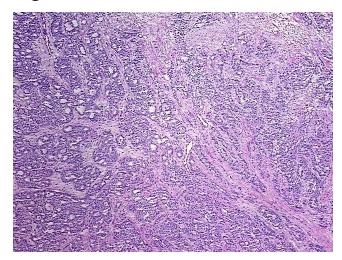
Parathyroid secretory protein 1! by IHC, Positive; CA125 ~ Ovaria

Store tissue total RNA at -80°C. Storage:

Stability: These products are stable for one year from date of shipping when stored at -80°C without

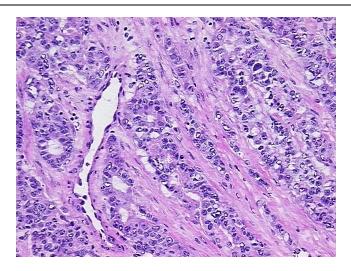
repeated freeze/thaws.

# **Product images:**

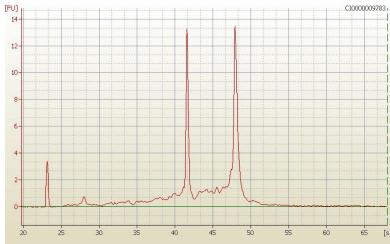


4x Image





20x Image



RNA Electropherogram Image



RNA RT-PCR Image