

## Product datasheet for CR559661

## Tissue Total RNA, Lymphoid tissue

## **Product data:**

**Product Type:** Total RNA

**Disease State:** Cancer

**Diagnosis Category:** Lymphoma

Tissue: Lymphoid tissue

Frozen Sample ID: FR0003E9C1

CU0000016143 Case ID:

Prep: 2

RN00003A9B Vial ID:

Tissue of Origin: Lymphoid tissue

Site of Finding: Lymph node

Appearance: Tumor

Sample Diagnosis (from Lymphoma, follicular

Pathology Verification):

Normal: 0%

Lesional: 0%

95% Tumor:

5%

Tumor Hypo/Acellular

Stroma:

Tumor Hypercellular

Stroma:

0% **Necrosis:** 

**Bioanalyzer Ratio** 

(28S/18S):

Lymphoma, follicular

0%

1.5

**CASE Diagnosis (from** 

medical center path

report):

58 Age:



OriGene Technologies, Inc. 9620 Medical Center Drive, Ste 200

CN: techsupport@origene.cn

Rockville, MD 20850, US Phone: +1-888-267-4436 https://www.origene.com techsupport@origene.com EU: info-de@origene.com



Gender: Male

Tumor Grade: WHO Grade I

Minimum Stage

Grouping:

- 1

T (Extent of Primary

Tumor):

Not applicable

N (Lymph node

metastasis):

Not applicable

M (Distant metastasis):

Not applicable

**Diagnostic Test Results:** 

Lambda light chain ! by FC,Positive, monoclonal; CD11c ~ Integrin alpha X ~ LeuM5 ! by IHC,Negative; CD19 ~ B4 ~ Leu12 ! by IHC,Positive; CD5 ~ Leu1 ! by IHC,Negative; CD10 ~

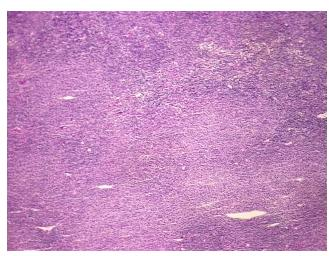
CALLA ~ Common ALL antigen! by IHC, Positive; CD30 ~ Ki1! by IH

**Storage:** Store tissue total RNA at -80°C.

**Stability:** These products are stable for one year from date of shipping when stored at -80°C without

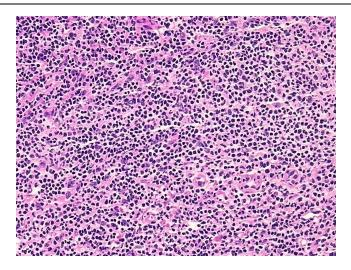
repeated freeze/thaws.

## **Product images:**

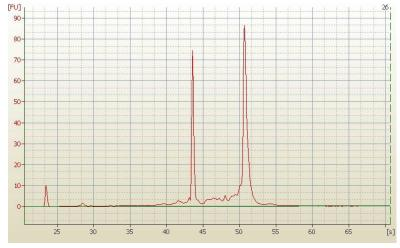


4x Image





20x Image



RNA Electropherogram Image



RNA RT-PCR Image