

Product datasheet for CR559259

Tissue Total RNA, Lymphoid tissue

Product data:

Product Type: Total RNA

Disease State: Cancer

Diagnosis Category: Lymphoma

Tissue: Lymphoid tissue

Frozen Sample ID: FR00019FCA

Case ID: CU0000005711

Prep: 3

RN00003A8C Vial ID:

Tissue of Origin: Lymphoid tissue

Site of Finding: Lymph node

Appearance: Tumor

Sample Diagnosis (from Lymphoma, Hodgkin, nodular sclerosing

Pathology Verification):

Normal: 0%

Lesional: 0%

50% Tumor:

Tumor Hypo/Acellular 0%

Stroma:

Tumor Hypercellular 50%

Stroma:

0% **Necrosis:**

Bioanalyzer Ratio 1.47

(28S/18S):

CASE Diagnosis (from Lymphoma, Hodgkin, nodular sclerosing

medical center path

report):

26 Age:



OriGene Technologies, Inc. 9620 Medical Center Drive, Ste 200

CN: techsupport@origene.cn

Rockville, MD 20850, US Phone: +1-888-267-4436 https://www.origene.com techsupport@origene.com EU: info-de@origene.com



Gender: Female

Tumor Grade: Not Reported

Minimum Stage

Grouping:

ı

T (Extent of Primary

Tumor):

Not applicable

N (Lymph node

metastasis):

Not applicable

M (Distant metastasis): Not applicable

Diagnostic Test Results: CD3 ~ Leu4 ~ UCHT1! by FC, Positive; CD45 ~ Leukocyte common antigen! by IHC, Negative;

CD15 ~ Lewis X ~ Leu M1! by IHC, Positive; CD30 ~ Ki1! by IHC, Positive; CD20 ~ B1 ~ Leu16!

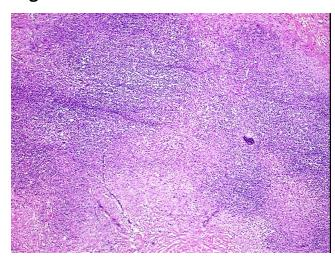
by IHC, Positive

Storage: Store tissue total RNA at -80°C.

Stability: These products are stable for one year from date of shipping when stored at -80°C without

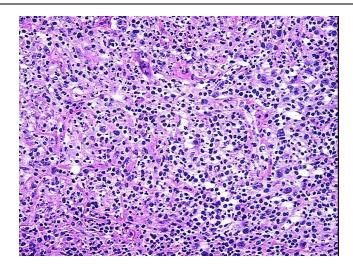
repeated freeze/thaws.

Product images:

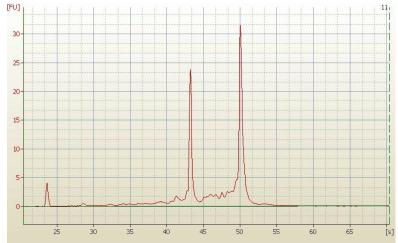


4x Image





20x Image



RNA Electropherogram Image



RNA RT-PCR Image