

## **Product datasheet for CR559161**

## **Tissue Total RNA, Skin**

## **Product data:**

**Product Type:** Total RNA

**Disease State:** Cancer

**Diagnosis Category:** Melanoma

Tissue: Skin

Frozen Sample ID: FR000173B2

Case ID: CU0000005088

Prep: 2

Vial ID: RN00001F11

Tissue of Origin: Skin

Site of Finding: Lymph node

**Appearance:** Tumor

Sample Diagnosis (from Malignant melanoma, metastatic

Pathology Verification):

Normal: 0%

Lesional: 0%

Tumor: 65%

Tumor Hypo/Acellular 10%

Stroma:

Tumor Hypercellular 25%

Stroma:

Necrosis: 0%

Pathology Verification Tumor metastasized to Lymph nodes

notes from H&E review:

coviow:

**Bioanalyzer Ratio** 

(28S/18S):

1.32



**OriGene Technologies, Inc.** 9620 Medical Center Drive, Ste 200

CN: techsupport@origene.cn

Rockville, MD 20850, US Phone: +1-888-267-4436 https://www.origene.com techsupport@origene.com EU: info-de@origene.com



CASE Diagnosis (from medical center path report):

Malignant melanoma

**Age:** 46

Gender: Male

Tumor Grade:Not ReportedMinimum StageNot Reported

Grouping:

T (Extent of Primary

Tumor):

Not Reported

N (Lymph node

Not Reported

metastasis):

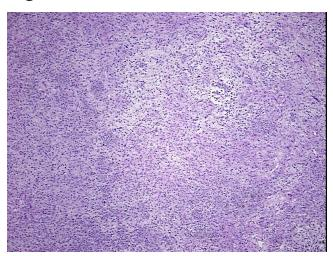
M (Distant metastasis): Not Reported

Storage: Store tissue total RNA at -80°C.

Stability: These products are stable for one year from date of shipping when stored at -80°C without

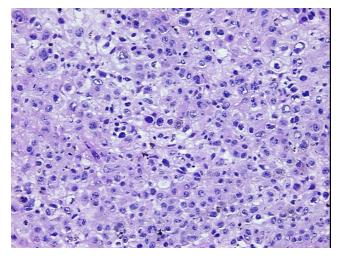
repeated freeze/thaws.

## **Product images:**

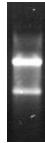


4x Image

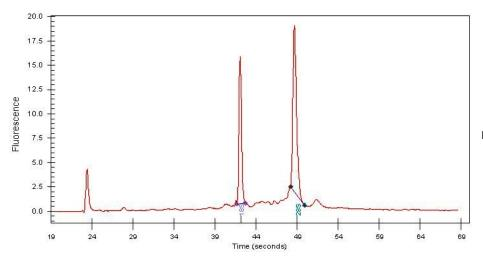




20x Image



RNA Gel Image



RNA Electropherogram Image



RNA RT-PCR Image