

Product datasheet for CD563229

Tissue Genomic DNA, Liver

Product data:

Product Type: Genomic DNA

Disease State: Normal
Diagnosis Category: Normal
Tissue: Liver

Frozen Sample ID: FR0002F476 **Case ID:** CI0000009982

Prep: B

Vial ID: DN00000BD3

Tissue of Origin: Liver
Site of Finding: Liver
Appearance: Normal

Sample Diagnosis (from Withi

Pathology Verification):

Within normal limits

Normal: 100% Lesional: 0% Tumor: 0%

Tumor Hypo/Acellular

Stroma:

Tumor Hypercellular 0%

Stroma:

Necrosis: 0%

Pathology Verification notes from H&E review:


Non Tumor Structures: 95% Lobules, 5% Triads

Bioanalyzer Ratio

(28S/18S):

1.84

0%



9620 Medical Center Drive, Ste 200 Rockville, MD 20850, US Phone: +1-888-267-4436 https://www.origene.com techsupport@origene.com EU: info-de@origene.com CN: techsupport@origene.cn





CASE Diagnosis (from medical center path report):

Adenocarcinoma of colon, metastatic

Age: 59

Gender: Male

Race: White or Caucasian

Tumor Grade: Not applicable

Minimum Stage Not applicable

Grouping:

T (Extent of Primary

M (Distant metastasis):

Tumor):

Not applicable

N (Lymph node metastasis):

Not applicable

metastasis).

Not applicable

Storage:

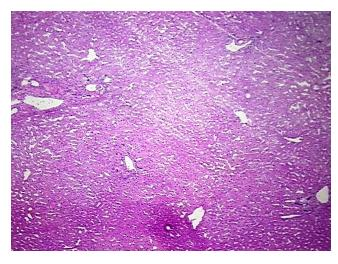
Store the total DNA -80°C.

Stability:

These products are stable for one year from date of shipping when stored at -80 $^{\circ}\text{C}$ without

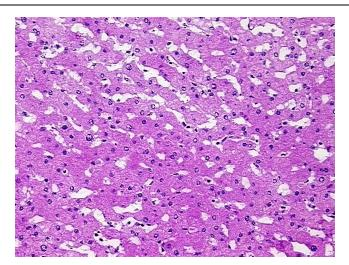
repeated freeze/thaws.

Product images:



DNA - 4x.





DNA - 20x.