

Product datasheet for CD563202

Tissue Genomic DNA, Lymphoid tissue

Product data:

Product Type: Genomic DNA

Disease State: Cancer

Diagnosis Category: Lymphoma

Tissue: Lymphoid tissue

Frozen Sample ID: FR0001CCC7

CU0000005766 Case ID:

Prep: C

DN0000060 Vial ID:

Tissue of Origin: Lymphoid tissue

Site of Finding: Neck Appearance: Tumor

Sample Diagnosis (from Lymphoma, large B-cell, diffuse

Pathology Verification):

Normal: 0%

Lesional: 0%

90% Tumor:

Tumor Hypo/Acellular 8%

Stroma:

Tumor Hypercellular 2%

Stroma:

0% **Necrosis:**

Bioanalyzer Ratio 2.14

(28S/18S):

CASE Diagnosis (from Lymphoma, large B-cell, diffuse

medical center path

report):

57 Age:



OriGene Technologies, Inc. 9620 Medical Center Drive, Ste 200

CN: techsupport@origene.cn

Rockville, MD 20850, US Phone: +1-888-267-4436 https://www.origene.com techsupport@origene.com EU: info-de@origene.com



Gender: Female

Tumor Grade: Not Reported

Minimum Stage

Grouping:

.

T (Extent of Primary

Tumor):

Not applicable

N (Lymph node

Not applicable

metastasis):
M (Distant metastasis):

Not applicable

Diagnostic Test Results:

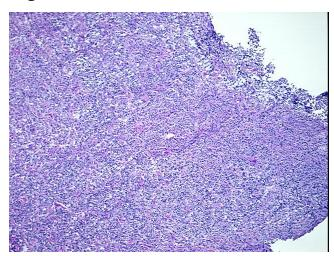
CD3 ~ Leu4 ~ UCHT1! by FC, Negative; CD20 ~ B1 ~ Leu16! by IHC, Positive

Storage: Store the total DNA -80°C.

Stability: These products are stable for one year from date of shipping when stored at -80°C without

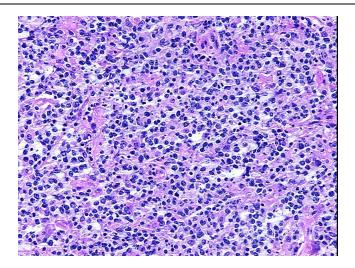
repeated freeze/thaws.

Product images:

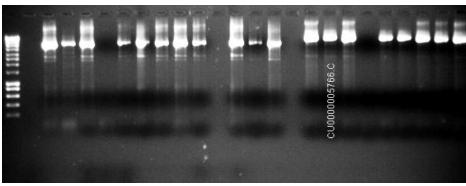


DNA - 4x.





DNA - 20x.



DNA PCR Image